

Our linen is nothing short of addicting

RUBY DRESS



A PLAY ON STRIPES

Simple, chic and oh so stylish, this crossover dress gives maximum impact with minimum effort.

Multi-Sized Tiled/Layered PDF Pattern

RUBY PATTERN

The perfect pull-on and go piece, this dreamy dress will hug your curves in all the right places and create a flattering V-neckline. Contrast pockets and binding bring a touch of fun!

Sized for ladies 0/2 to 28/30

Simple step-by-step instructions on our blog "The Thread" at Fabrics-Store.com





Our lovely model Masha is wearing size 4/6 of this style with no adjustments.

PATTERN DETAILS



Ruby Dress

Sizes: 0/2 to 28/30 "Semi-Fitted"

#FabricsStoreRubyPattern

SEWING INSTRUCTIONS

This pattern is featured on our blog "The Thread" at Fabrics-Store.com. There you will find step-by-step photo instructions and can ask questions, post comments or share you progress. Simply visit: blog.fabrics-store.com and enter "Ruby Pattern" in the search box.

SIZING & YARDAGE

Mis	ses/Womer	n's Size Guid	de Based on	Body Meas	urements ir	Inches		
Size	0/2	4/6	8/10	12/14	16/18	20/22	24/26	28/30
Bust	33-34	35-36	37-38	39-40	42-44	46-48	50-52	54-56
Waist	25-26	27-28	29-30	31-32	34-36	38-40	42-44	46-48
Hip	35-36	37-38	39-40	41-42	44-46	48-50	52-54	56-58

	Finished	Garment M	easurement	s - Approxi	mate in Incl	nes		
Size	0/2	4/6	8/10	12/14	16/18	20/22	24/26	28/30
Bust	36.75	38.75	40.75	43.25	47.25	51.25	55.25	59.25
Waist (high)	36.75	38.75	40.75	43.25	47.25	51.25	55.25	59.25
Hips	38.75	40.75	42.75	45.25	49.25	53.25	57.25	61.25

Estimated Yardage - 54" Width Linen - Up to 10% shrinkage has been included in the yardages				
Yards	2 yards	2.5 yards		



"Ruby" Sewing Pattern

For instructions visit: blog.fabrics-store.com and enter "Ruby Pattern" in the search box

2 Inch Square to Check Print Accuracy

PRINT ONLY THIS PAGE FIRST TO CHECK SCALE IMPORTANT! PRINT AT ACTUAL SIZE, 100%, OR NO SCALING

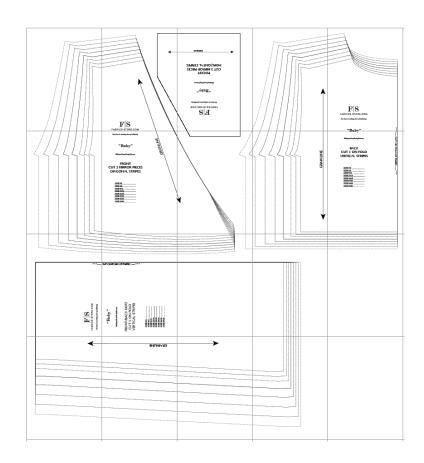
Formatted for paper sizes A4 and Letter.




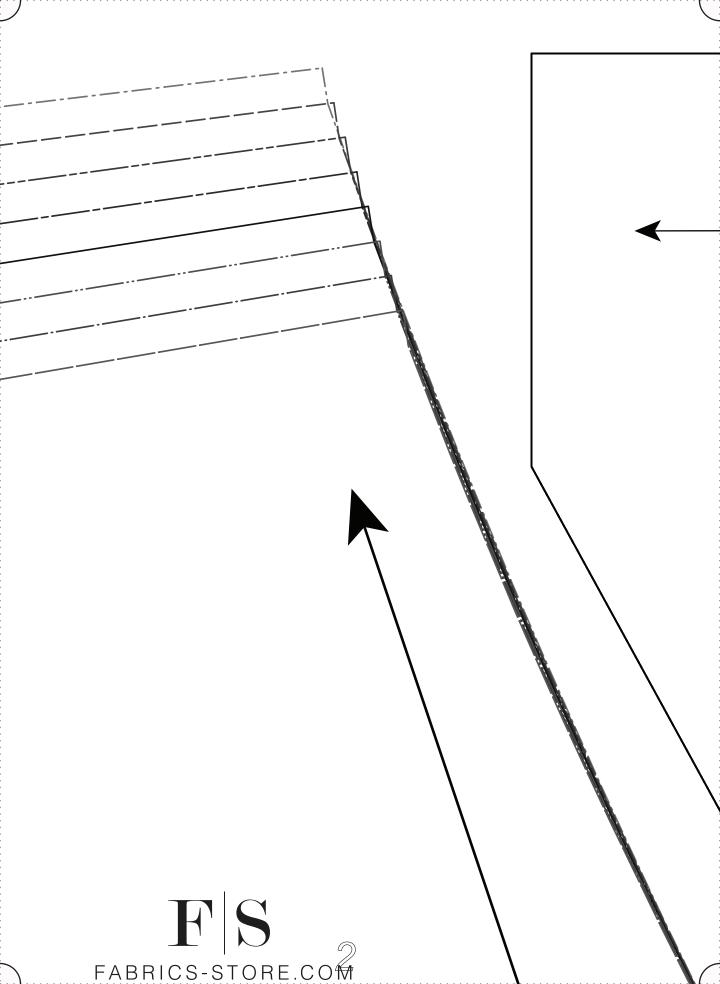
Simply overlap the page margins and align the markings in each corner to complete the circle and tape in place.

Layezred PDF: This pattern has embedded layers so you can print all

layers so you can print all sizes or a single size. See your .pdf viewers 'Layers' menu.







EZ

FABRICS-STORE.COM

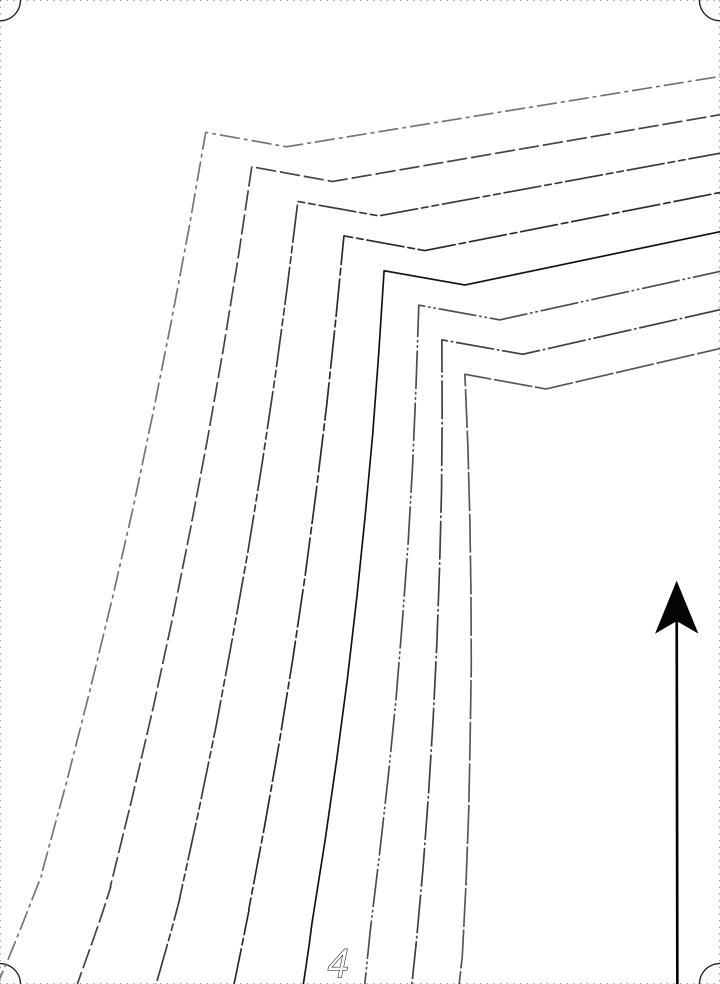
Buitibbb to tronk gainton is nonli vuO

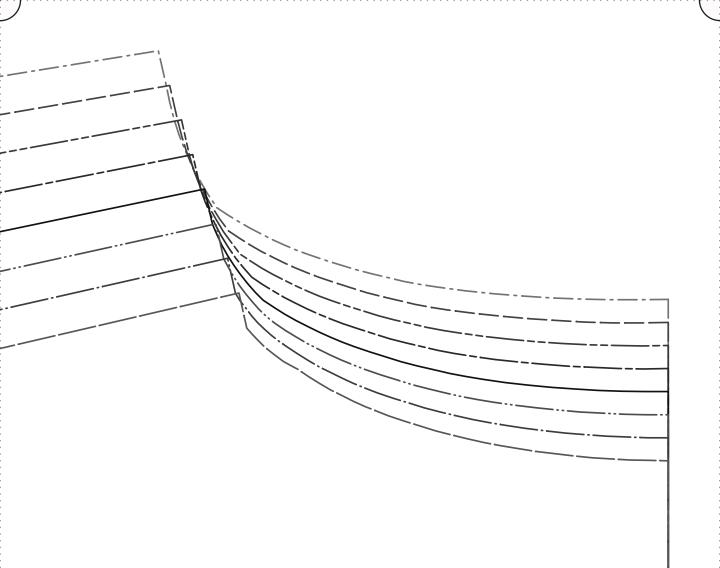
"Aqny»

#FabricsStoreRubyPattern

HOBIZONTAL STRIPES POCKET

GRAINLINE

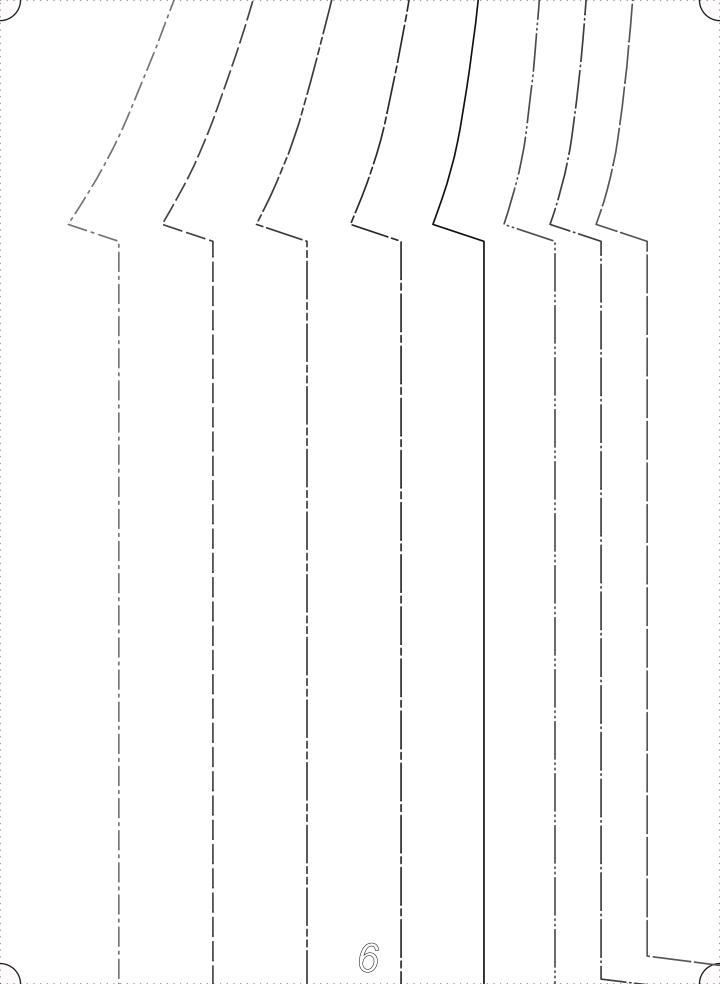




$\mathbf{F}|\mathbf{S}$

Our linen is nothing short of addicting

66 R11 bx7 ??



Our linen is nothing short of addicting

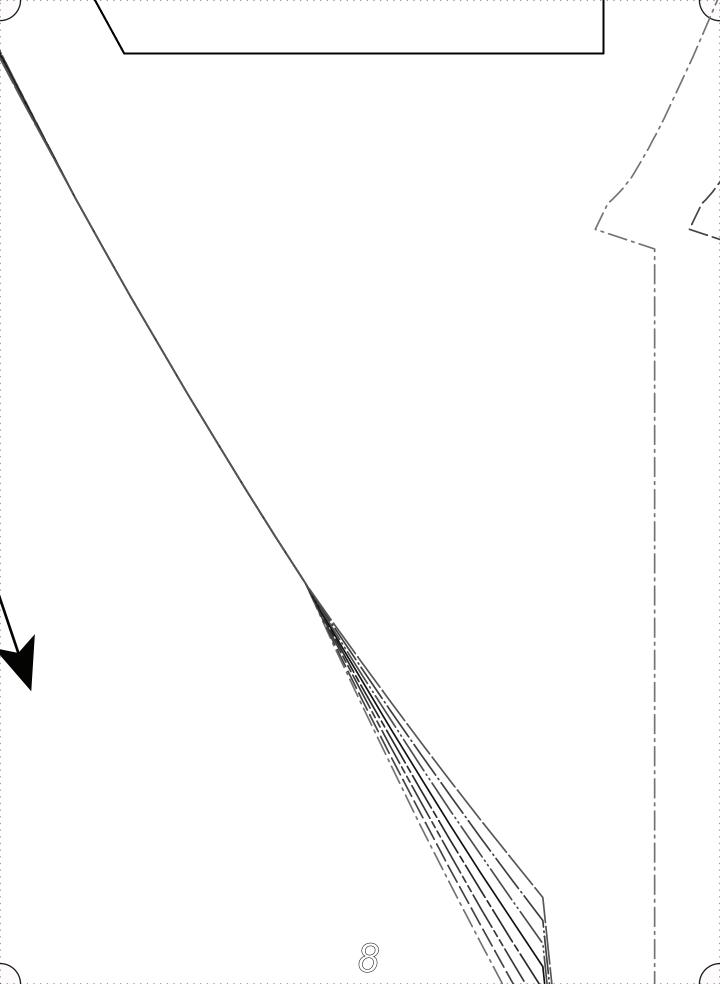
"Ruby"

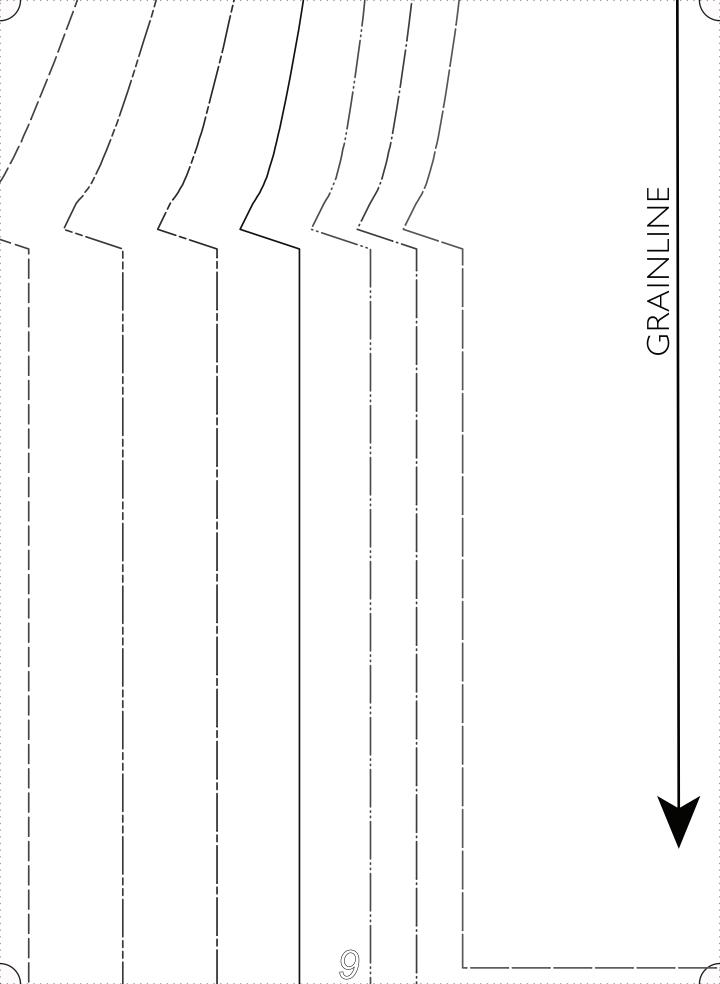
Fabrics Store Ruby Pattern

FRONT CUT 2 MIRROR PIECES DIAGONAL STRIPES

SIZE 0/2
SIZE 4/6
SIZE 8/10
SIZE 12/14
SIZE 16/18
SIZE 20/22
SIZE 24/26
SIZE 28/30

GRAIMLIME





Fabrics Store Ruby Pattern

Tuby

BACK CUT I ON FOLD VERTICAL STRIPES

SIZE 0/2
SIZE 4/6
SIZE 8/10
SIZE 12/14
SIZE 16/18
SIZE 20/22
SIZE 24/26
SIZE 28/30

FABRICS-STORE.COM

Our linen is nothing short of addicting

"Ruby"

#FabricsStoreRubyPattern

CUT ON FOLD OF FABRIC -----^^^

FRONT/BACK SKIRT CUT 2 ON FOLD VERTICAL STRIPES

SIZE 0/2

SIZE 4/6

SIZE 8/10

SIZE 12/14


SIZE 16/18


SIZE 20/22


SIZE 24/26


SIZE 28/30


12




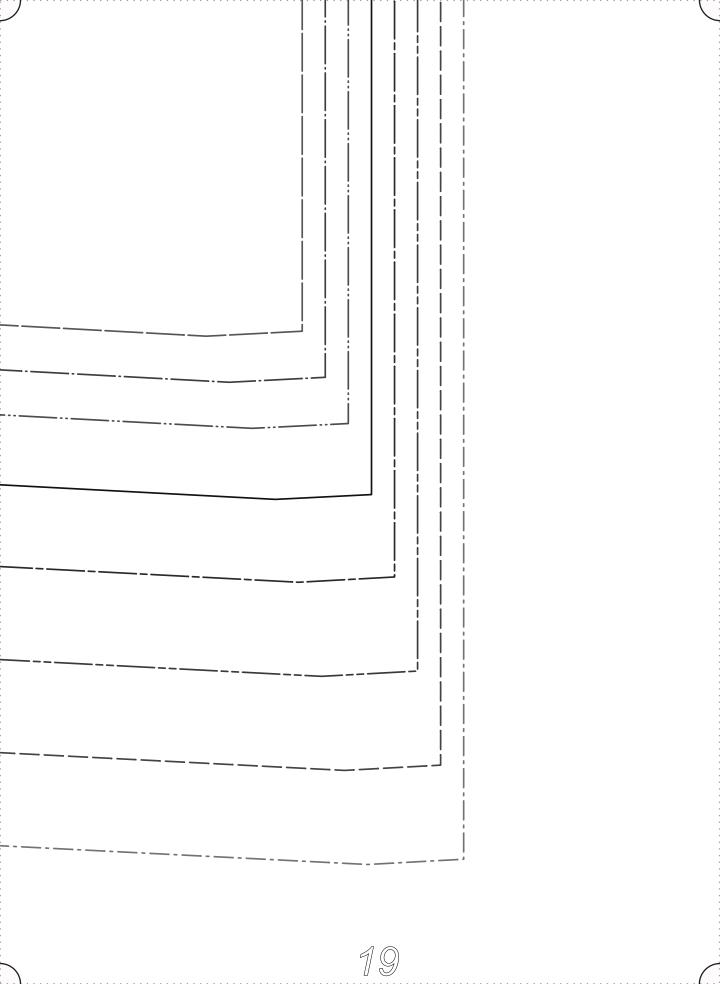












Thank you

We work hard on making our patterns beautiful enough to meet your standards.

If you feel like sharing praise or helpful criticism, please send us your comments to ask@fabrics-store.com