

Our linen is nothing short of addicting

## LUNA DRESS



#### QUINTESSENTIAL SUNDRESS

With its iconic look, it's the kind of dress you'd want to wear on those hot summer days when you feel like wearing as little as possible.

Available in Ladies Sizes 0/2 to 28/30

#### MASHA WEARS IL019 BLEACHED FS SIGNATURE FINISH - 100% LINEN - (5.3 OZ/YD<sup>2</sup>)



Our lovely model Masha is wearing Size 4/6.

## LUNA PATTERN

Luna is a classic camisole sundress thin spaghetti straps, semi-fitted lined bodice, side zipper and a gathered skirt. It also features two handy patch pockets that give it a relaxed feel.

Sized for ladies 0/2 to 28/30

Simple step-by-step instructions on our blog The Thread @ Fabrics-Store.com

#### PATTERN DETAILS

#### #FabricsStoreLunaPattern





#### LUNA PATTERN

Ladies Duo Sizes: 0/2 to 28/30

- Fitted bodice.
- Side bust darts.
- Side zipper.
- Gathered skirt.
- Side patch pockets.

#### SEWING INSTRUCTIONS

This pattern is featured on our blog "The Thread" at Fabrics-Store.com. There you will find step-by-step photo instructions and can ask questions, post comments, or share your progress. Simply visit: blog.fabrics-store.com and enter "Luna Pattern" in the search box.

Ladies Size Guide Based on Body Measurements in Inches									
	XS	S	М	L	XL	2X	3X	4X	
Size	0/2	4/6	8/10	12/14	16/18	20/22	24/26	28/30	
Bust	33-34	35-36	37-38	39-40	42-44	46-48	50-52	54-56	
Waist	25-26	27-28	29-30	31-32	34-36	38-40	42-44	46-48	
Hip	35-36	37-38	39-40	41-42	44-46	48-50	52-54	56-58	

#### SIZING & YARDAGE

#### Finished Garment Measurements - Approximate in Inches

Size	0/2	4/6	8/10	12/14	16/18	20/22	24/26	28/30	
Bust	34.25	36.25	38.75	41.25	45.25	49.25	53.75	58.25	
Waist	28	30	32.5	35	39	43	47.5	52	
Hip	52	54	56.5	59	63	67	71.5	76	

#### Estimated Yardage\* - 54" Width Linen

Size	0/2	4/6	8/10	12/14	16/18	20/22	24/26	28/30	
Yardage	2 Y	ards		2 I/2 Yards			3 Yards		

\*Allow up to 10% extra fabric for shrinkage.

ALL SEAM ALLOWANCES ARE INCLUDED AND NOTED ON THE PATTERN AND IN THE TUTORIAL.



#### "Luna" Sewing Pattern

For instructions visit: blog.fabrics-store.com and enter "Luna Pattern" in the search box.

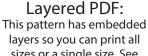
2 Inch Square to Check Print Accuracy

#### PRINT ONLY THIS PAGE FIRST TO CHECK SCALE IMPORTANT! PRINT AT ACTUAL SIZE, 100%, OR NO SCALING.

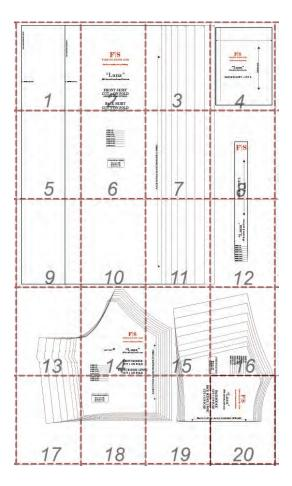
#### Formatted for paper sizes A4 and Letter.




Simply overlap the page margins and align the markings in each corner to complete the circle and tape in place.



sizes or a single size. See your .pdf viewers 'Layers' menu.



For instructions visit: blog.fabrics-store.com and enter "Luna Pattern" in the search box.



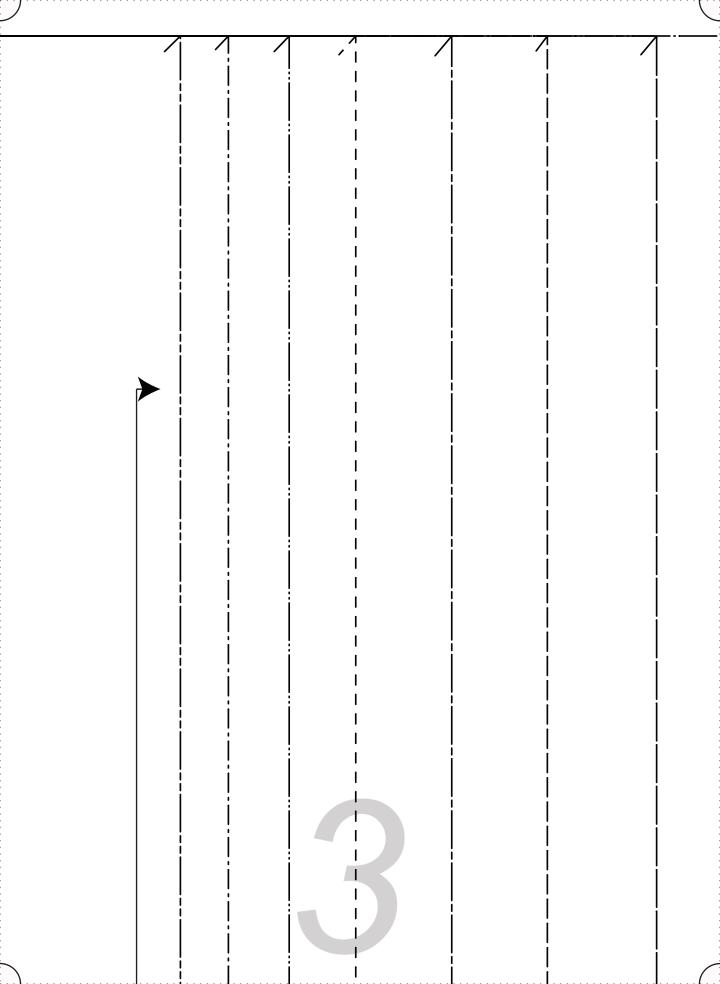
# FABRICS-STORE.COM

Our linen is nothing short of addicting

### "Luna" #FabricsStoreLunaPattern

#### FRONT SKIRT CUT 1 ON FOLD (SEE SIDE SEAM CUTLINE)

BACK SKIRT CUT 1 ON FOLD




## $\mathbf{F}|\mathbf{S}$

Our linen is nothing short of addicting

"Luna" #FabricsStoreLunaPattern GRAINLINE

#### PATCH POCKET – CUT 2



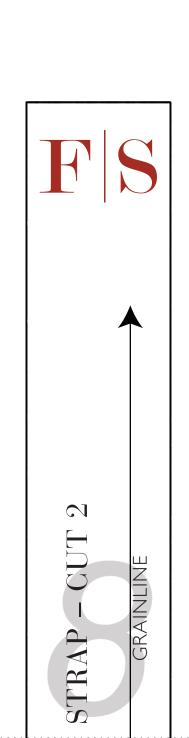
SIZE 0/2
SIZE 4/6
SIZE 8/10
<u>SIZE_12/14</u>
SIZE 16/18
<u>SIZE 20/22</u>
SIZE 24/26
<u>SIZE 28/30</u>


(SEE SIDE SEAM GOTEINE)


All Seam Allowances Included	
Main seams: 3/8" Pocket hem: 1.5" Bottom hem: 1.5"	

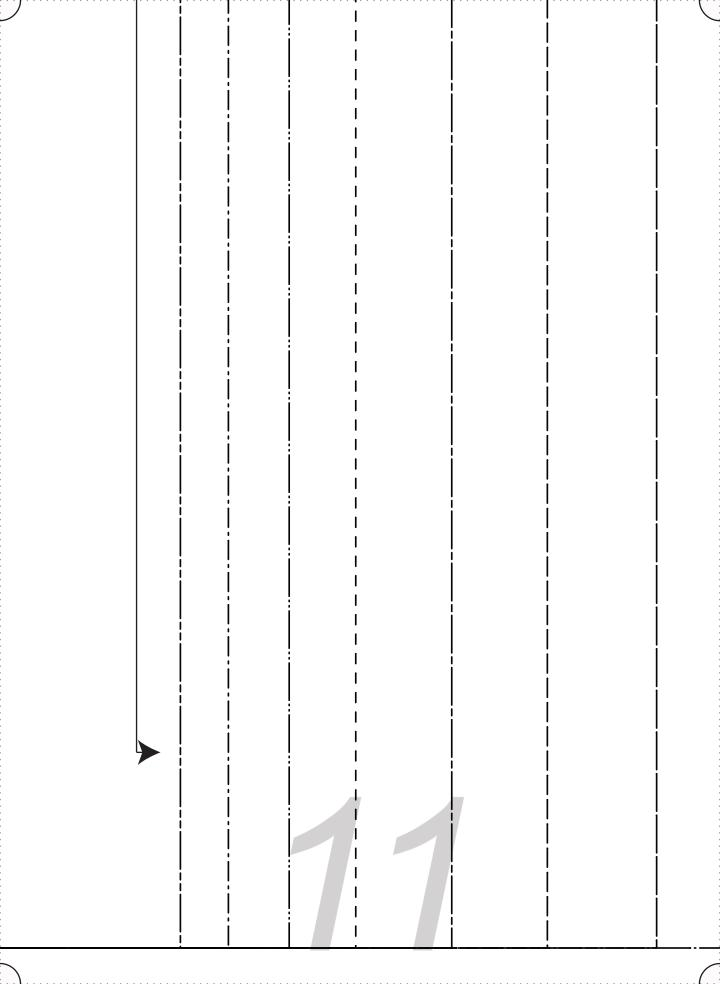
6

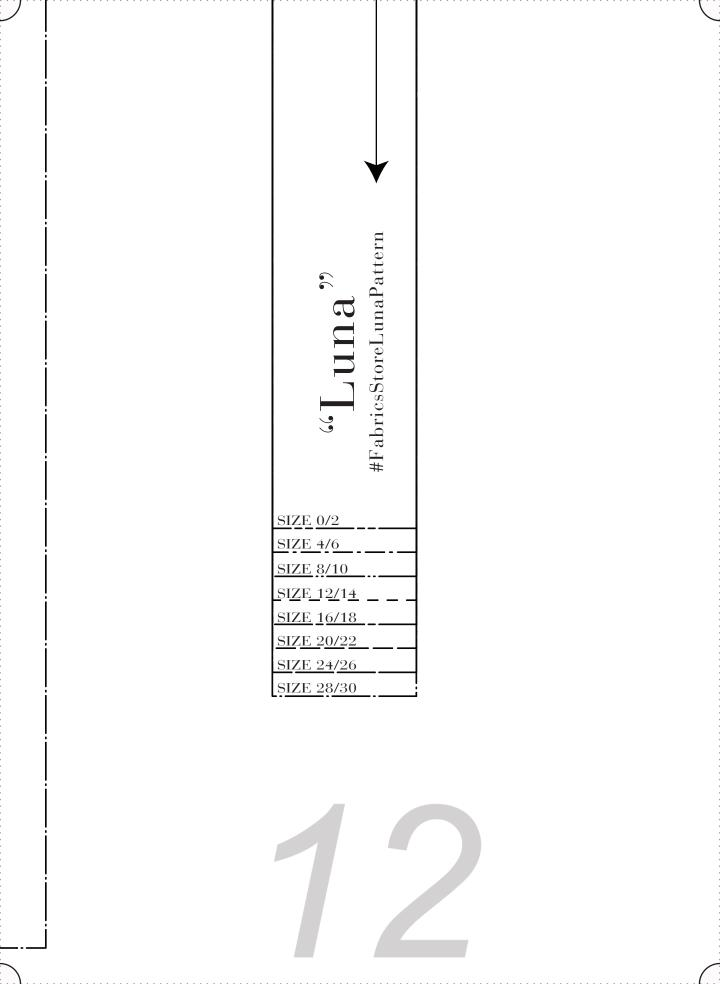
# PLACE ON FOLD ALONG GRAINLINE OF FABRIC

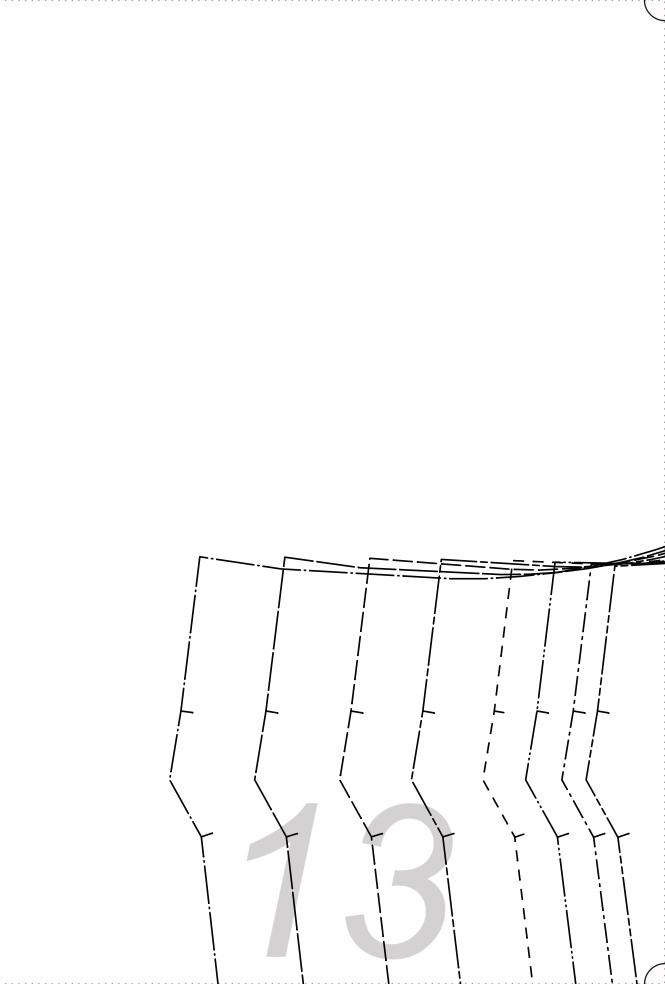












# $\mathbf{F}|\mathbf{S}$

Our linen is nothing short of addicting

DART POINT C

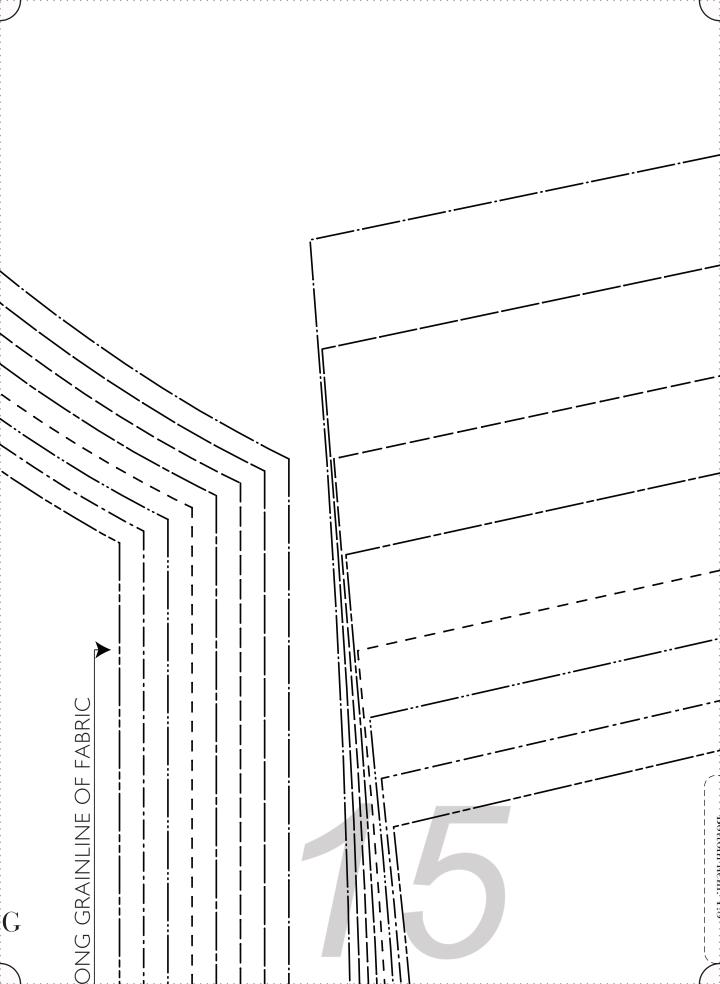
"Luna"

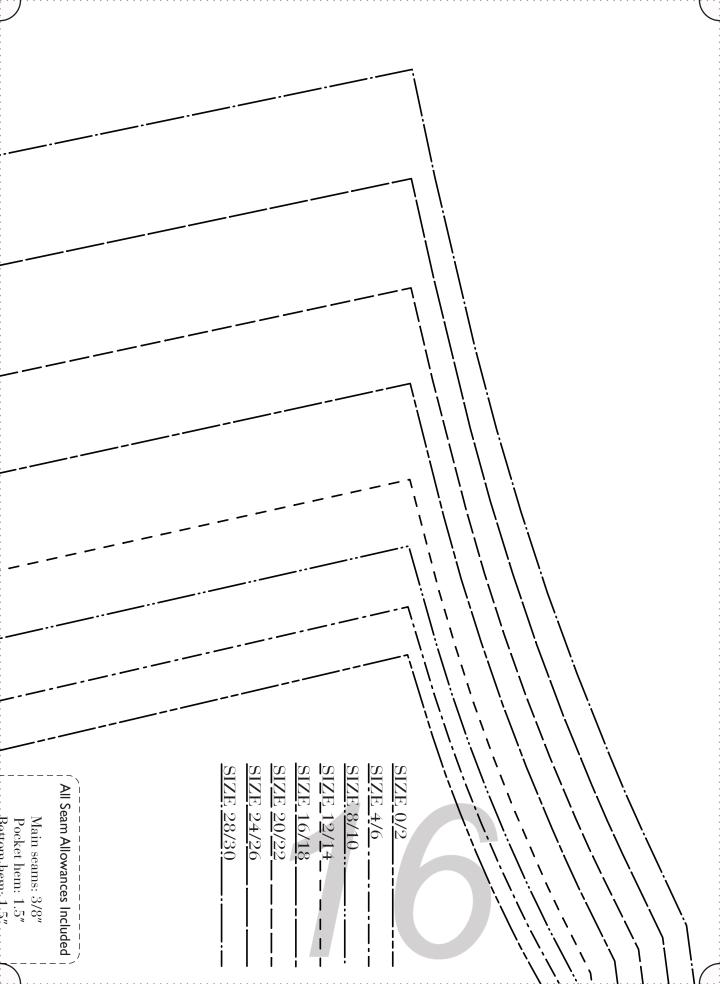
#FabricsStoreLunaPattern


FRONT BODICE CUT 1 ON FOLD

FRONT BODICE LININ CUT 1 ON FOLD


<u>SIZE 0/2</u> <u>SIZE 4/6</u> <u>SIZE 8/10</u> <u>SIZE 12/14</u> <u>SIZE 16/18</u>








<u>SIZE 20/22</u> <u>SIZE 24/26</u> <u>SIZE 28/30</u>	-		
All Seam Allowances Included Main seams: 3/8" Pocket hem: 1.5" Bottom hem: 1.5"	N               		
			(





## Thank you

We work hard on making our patterns beautiful enough to meet your standards.

If you feel like sharing praise or helpful criticism, please send us your comments to ask@fabrics-store.com