

Our linen is nothing short of addicting

## LEENA DRESS



#### FLIRTY RUFFLES

There's something so delicate and precious about the dainty movement of ruffles that flutter in the breeze... this dress will make a delightfully feminine wardrobe addition.

Available in Ladies Sizes 0/2 to 28/30

# LEENA PATTERN

Our mid-calf linen dress with flirty ruffle sleeves is perfectly simple yet romantic and sophisticated. Perfect for everyday wear or special occasions.

Sized for ladies 0/2 to 28/30

Simple step-by-step instructions on our blog The Thread at Fabrics-Store.com

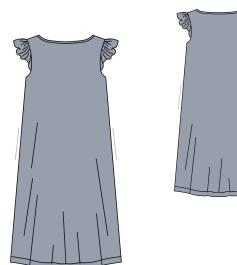
#### MASHA IS WEARING IL019 ASPHALT FS SIGNATURE FINISH MEDIUM WEIGHT LINEN.



Our lovely model Masha is wearing Size 4/6.

#### PATTERN DETAILS

#### #FabricsStoreLeenaPattern



#### LEENA PATTERN

Ladies Duo Sizes: 0/2 to 28/30

- A-line calf-length dress.
- Semi-fitted.
- Neck/armhole facing.
- Ruffled cap sleeves.
- Inseam pockets.

#### SEWING INSTRUCTIONS

This pattern is featured on our blog "The Thread" at Fabrics-Store.com. There you will find step-by-step photo instructions and can ask questions, post comments, or share your progress. Simply visit: blog.fabrics-store.com and enter "Leena Pattern" in the search box.

	Ladies Size Guide Based on Body Measurements in Inches							
Size	0/2 4/6 8/10 12/14 16/18 20/22 24/26 28/30							
Bust	33-34	35-36	37-38	39-40	42-44	46-48	50-52	54-56
Waist	25-26	27-28	29-30	31-32	34-36	38-40	42-44	46-48
Hip	35-36	37-38	39-40	41-42	44-46	48-50	52-54	56-58

#### SIZING & YARDAGE

Finished Garment Measurements - Approximate in Inches

Size	0/2	4/6	8/10	12/14	16/18	20/22	24/26	28/30
Bust	35	37	39.5	42	46	50	54.5	59
Waist	39.25	41.25	43.75	46.25	50.25	54.25	58.75	63.25
Hips	43.5	45.5	48	50.5	54.5	58.5	63	67.5
Garment Length	39 7/8	40.5	41 1/8	41 3/4	42 3/8	43	43 5/8	44 1/4

Estimated	Yardage* -	54"	Width	Linen
-----------	------------	-----	-------	-------

Size	0/2	4/6	8/10	12/14	16/18	20/22	24/26	28/30
Yardage Bodice	2 Yards			3 Yards				

\*Allow up to 10% extra fabric for shrinkage.

ALL SEAM ALLOWANCES ARE INCLUDED AND NOTED ON THE PATTERN AND IN THE TUTORIAL.



#### "Leena" Sewing Pattern

For instructions visit: blog.fabrics-store.com and enter "Leena Pattern" in the search box.

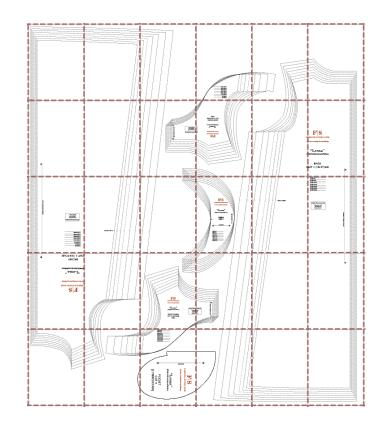
2 Inch Square to Check Print Accuracy

#### PRINT ONLY THIS PAGE FIRST TO CHECK SCALE IMPORTANT! PRINT AT ACTUAL SIZE, 100%, OR NO SCALING.

#### Formatted for paper sizes A4 and Letter.



Simply overlap the page margins and align the markings in each corner to complete the circle and tape in place.




Layered PDF:


This pattern has embedded layers so you can print all sizes or a single size. See your .pdf viewers 'Layers' menu.

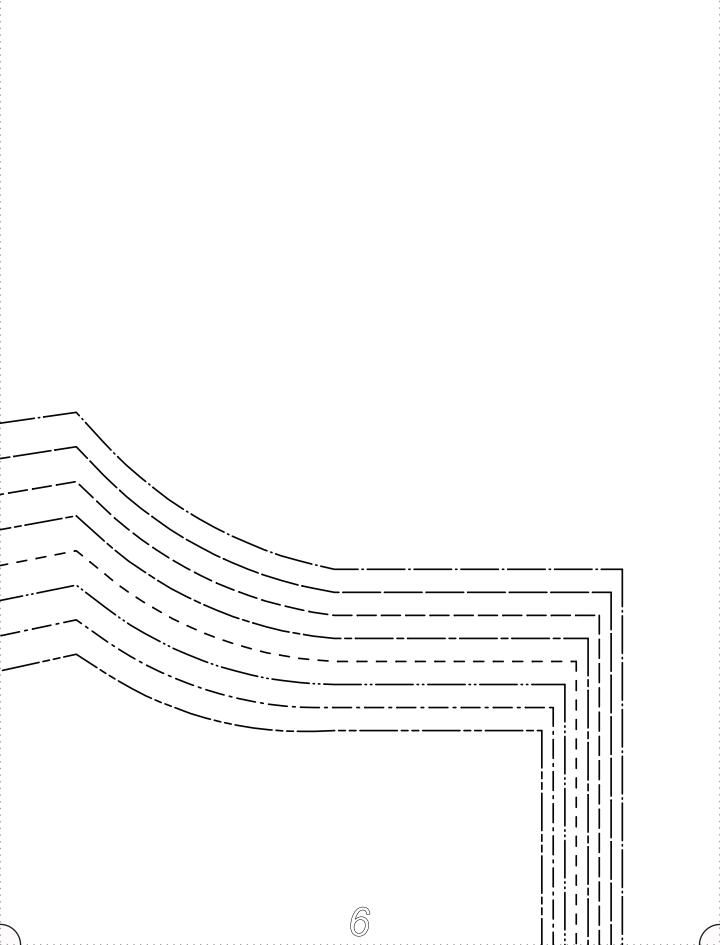
· ·	
{  <sub>[</sub>	
!!!!	
i   i <u>       </u>	
1111111	
i i !	
	(


		C
······································		
		i
		1
		ļ į
		i i
		į I
		l i
		i i 1
		i!!
		l į į
		1
	2	




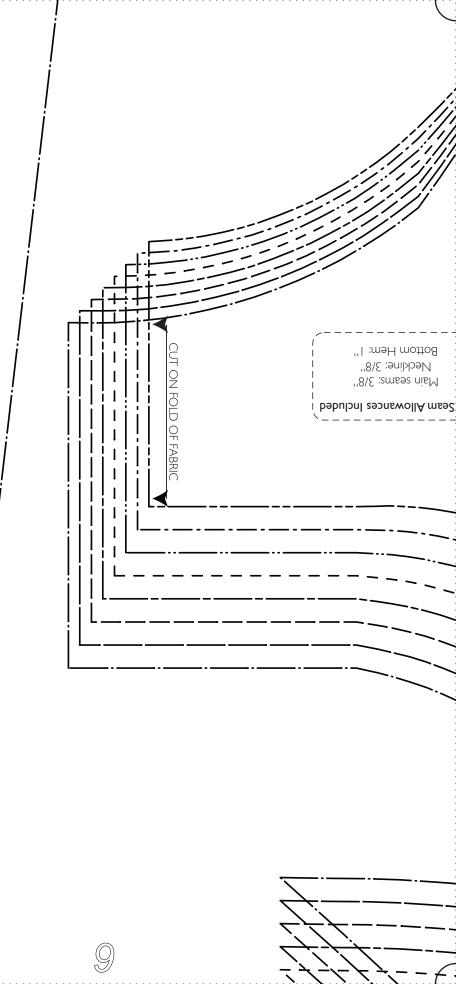














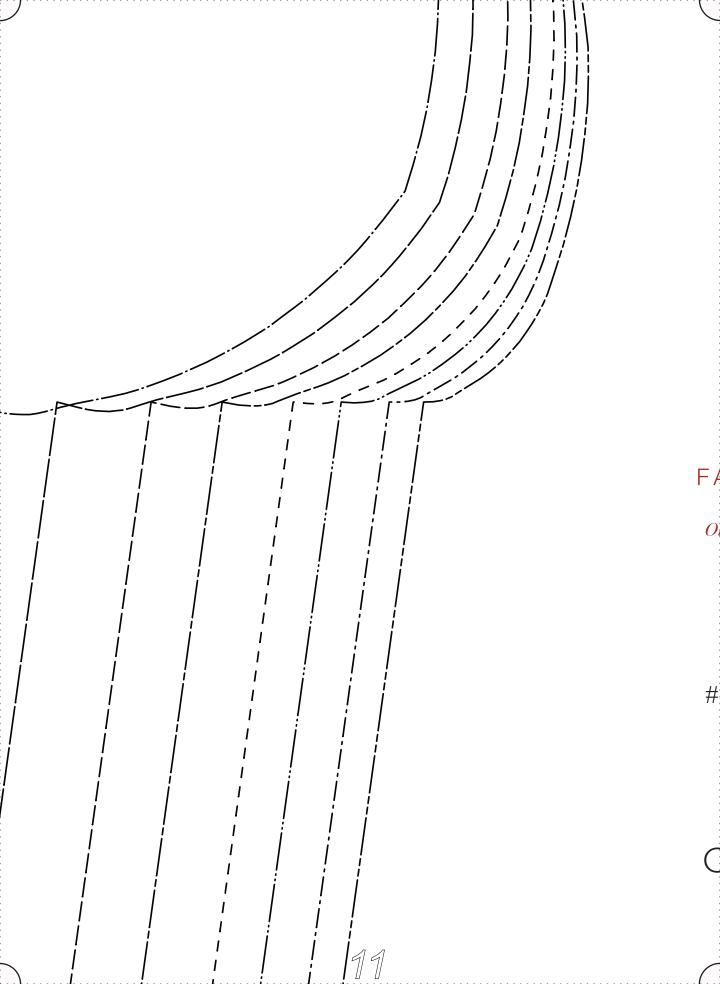
10

Bur linen is nothing griots of addicting

IIA

 $\text{``LeenaPattern} \\ \text{`LeenaPattern} \\$ 

ENCK FACING FUSE FUSE



# **FS** BRICS-STORE.COM

ur linen is nothing short of addicting


## "Leena"

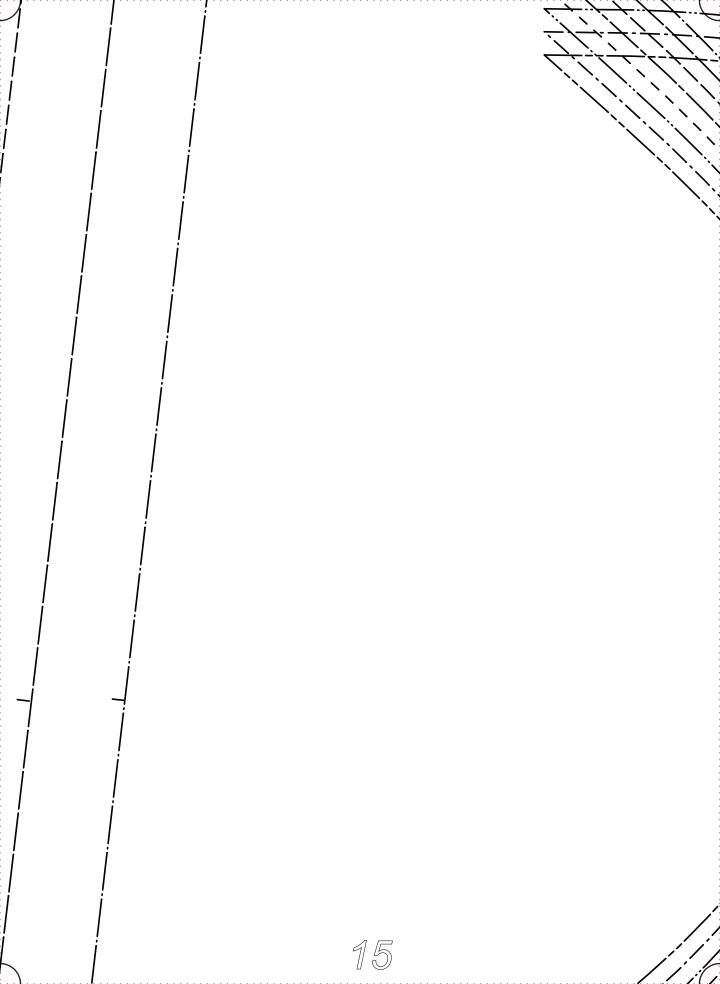
FabricsStoreLeenaPattern

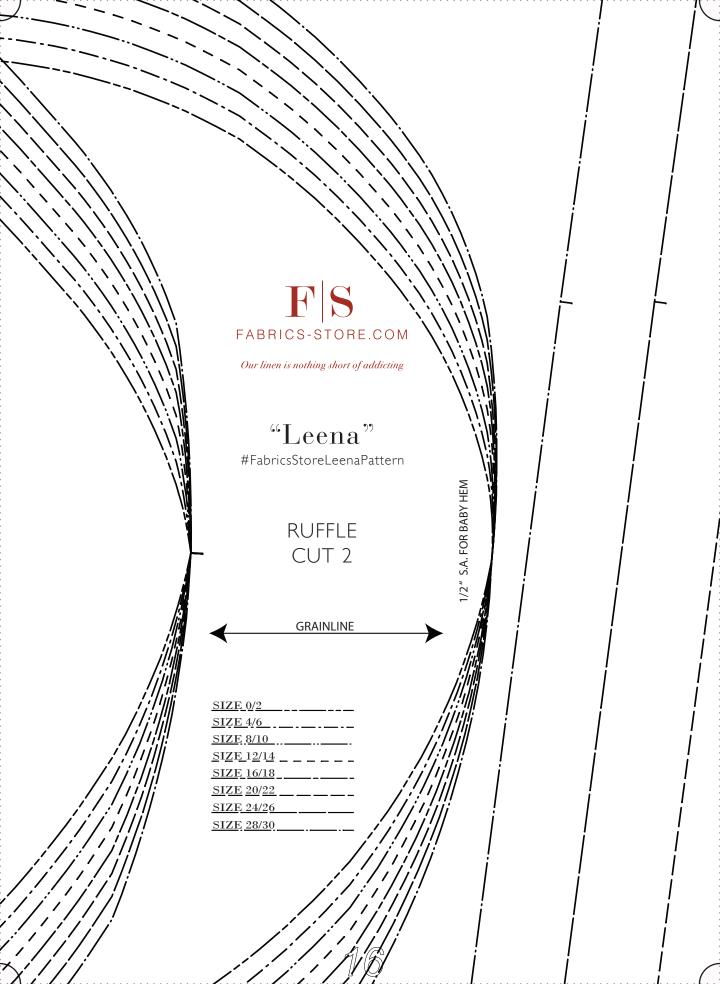
### back Cut I on fold

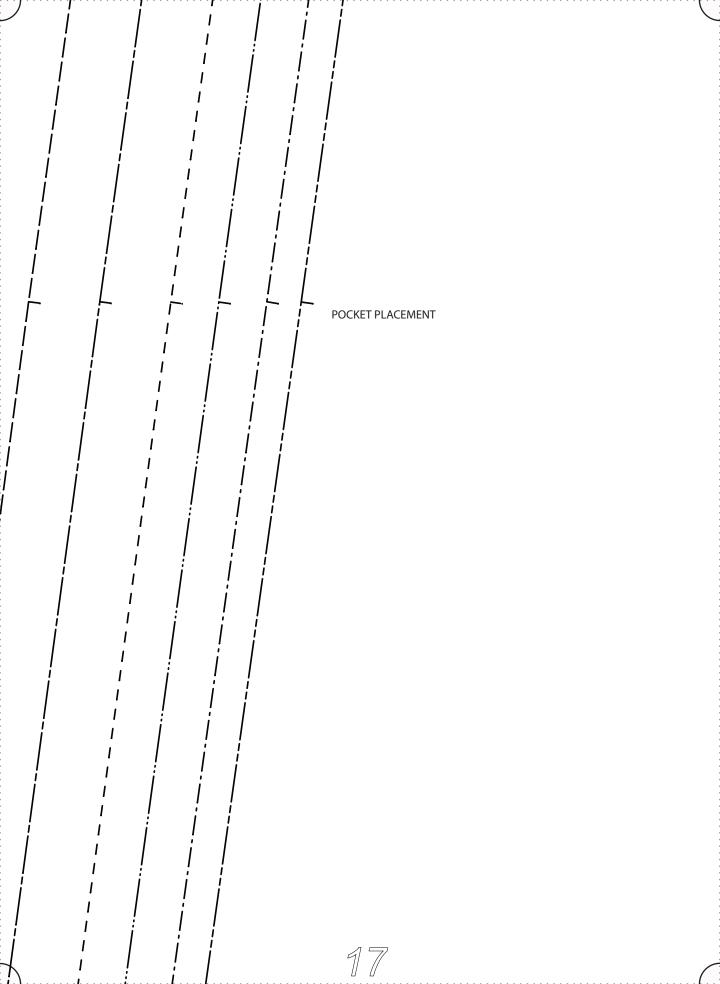
12

	(
CUT ON FOLD OF FABRIC	
	Neckline: 3/8'' Bottom Hem: 1''
	''8\£ :2ms92 nisM
	bebuloni seonewoliA meec liA
	`
	SIZE 54/56
	ZIZE <u>50/55</u>
	01/8 HZIS
	<u> </u>
	ZISE 0/5
	13









SIZ	$\mathbf{E}$	0/	$2^{\circ}$					1	
-		_	-		 _	_	-		

<u>SIZE 4/6</u>
SIZE 8/10
<u>SIZE 12/14</u>
<u>SIZE 16/18</u>
<u>SIZE 20/22</u>
SIZE 24/26
SIZE 28/30

#### All Seam Allowances Included

Main seams: 3/8'' Neckline: 3/8'' Bottom Hem: 1''

CUT ON FOLD OF FABRIC

18

## СПТ I ОИ FOLD FRONT

#FabricsStoreLeenaPattern

"Leena"

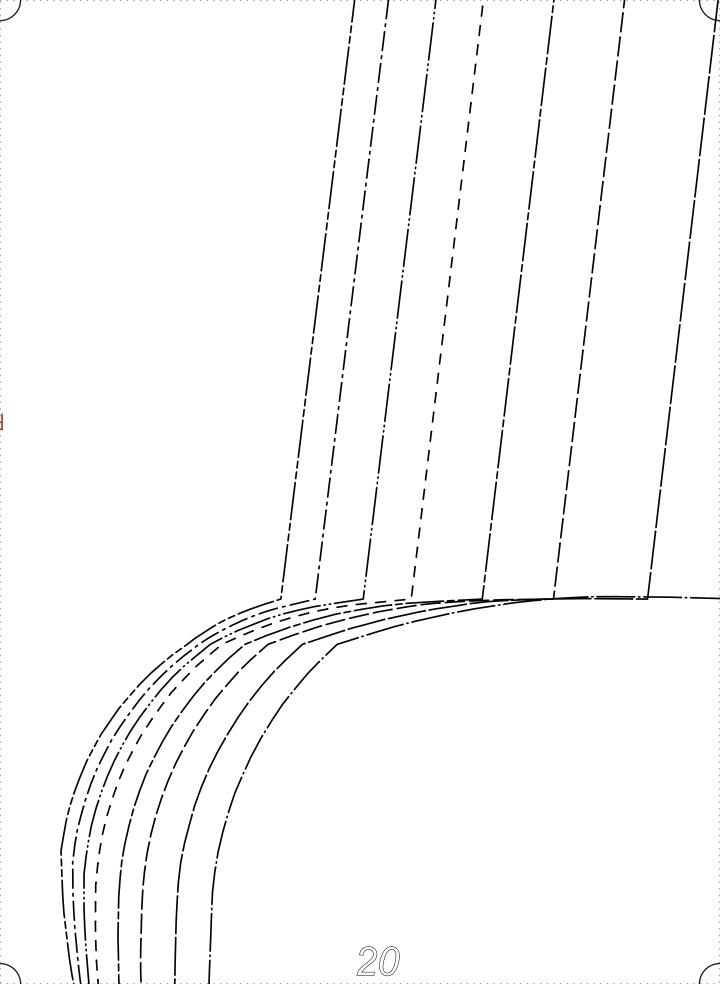
Building to mode guiden is noni und

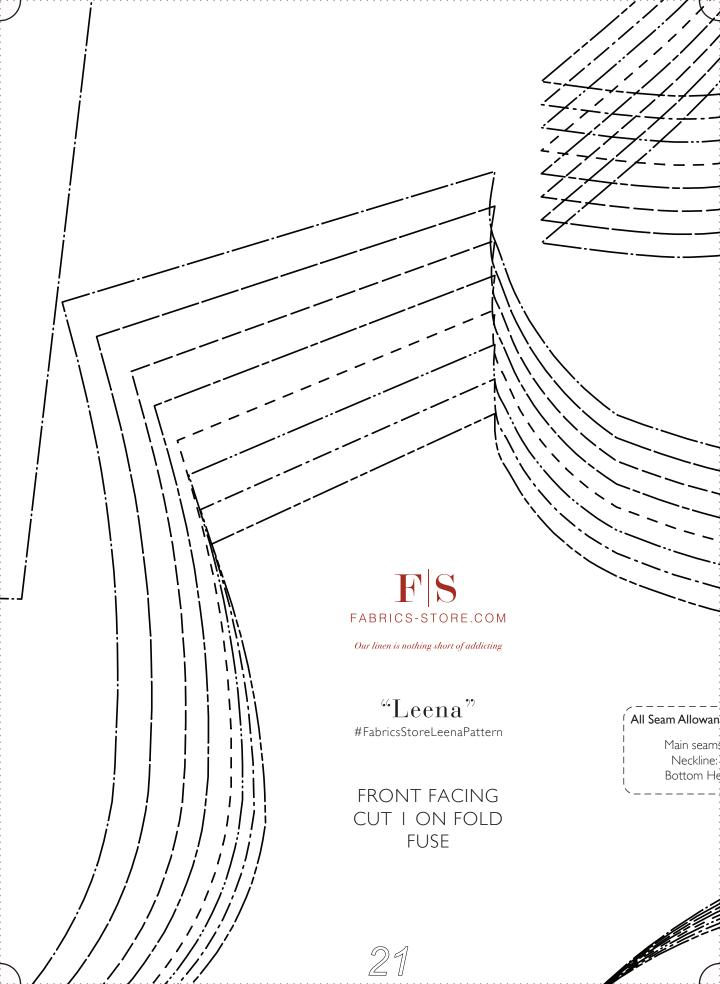
-ABRICS-STORE.COM

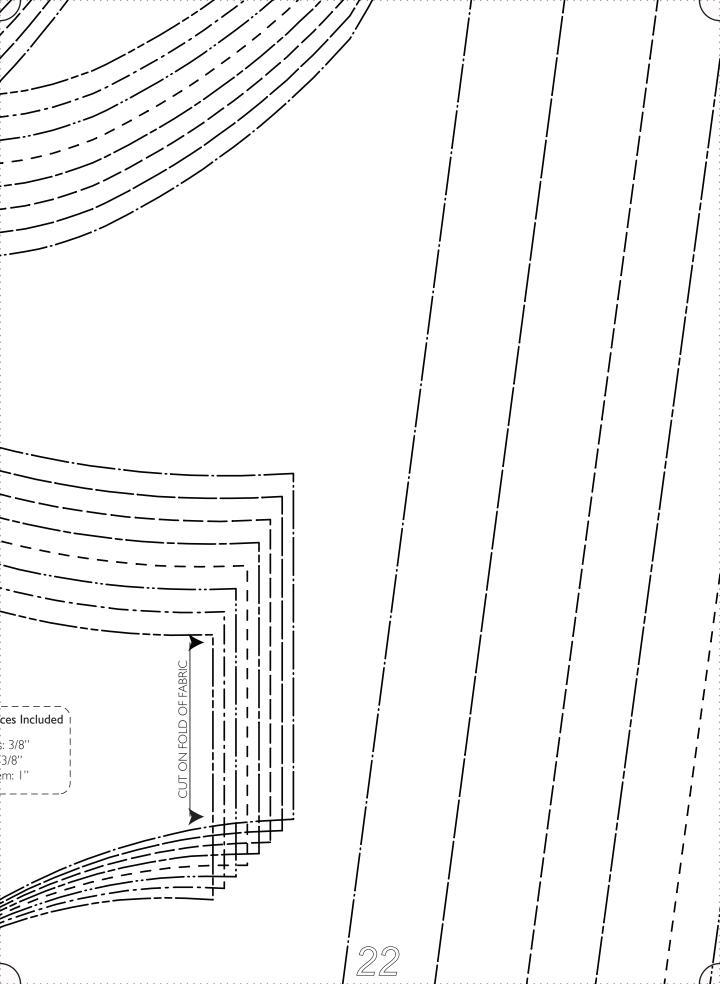
SH


1 9


# FRONT

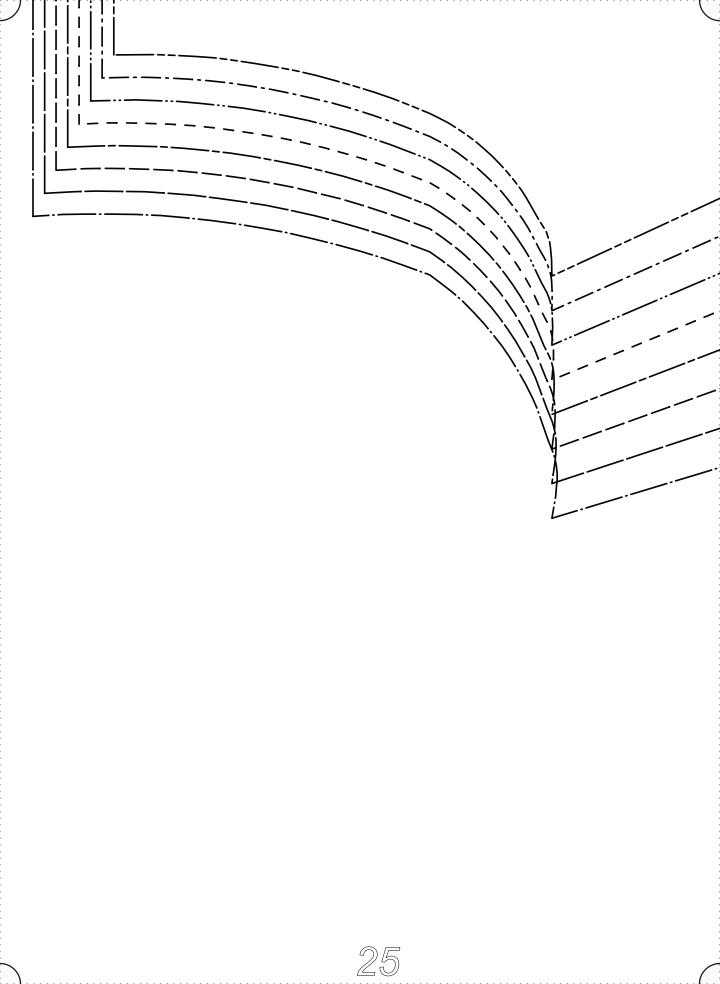


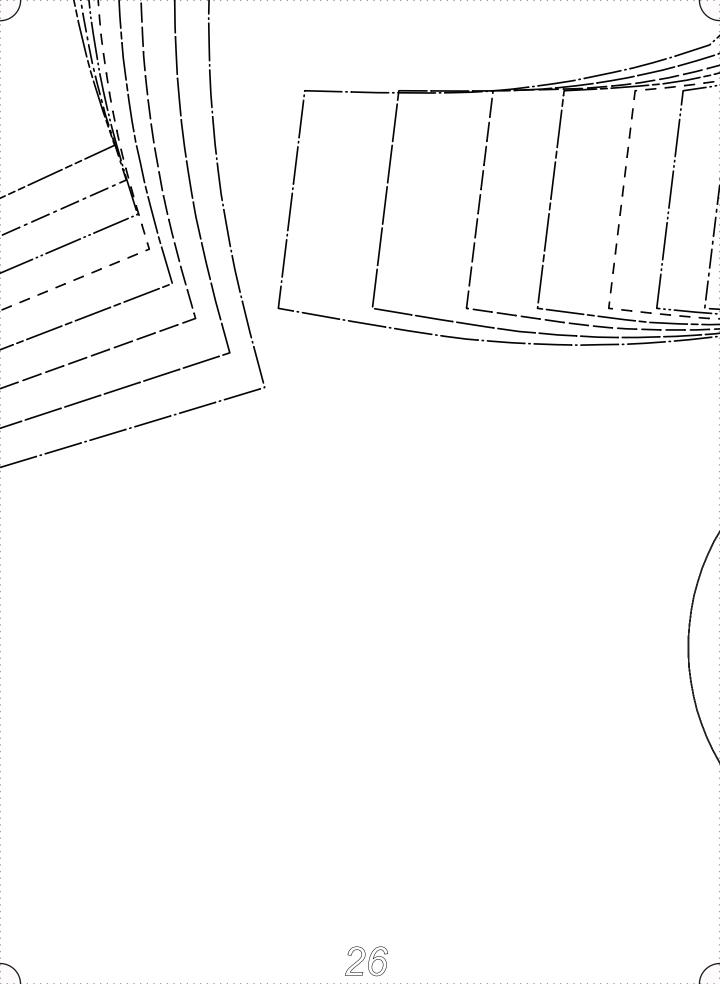


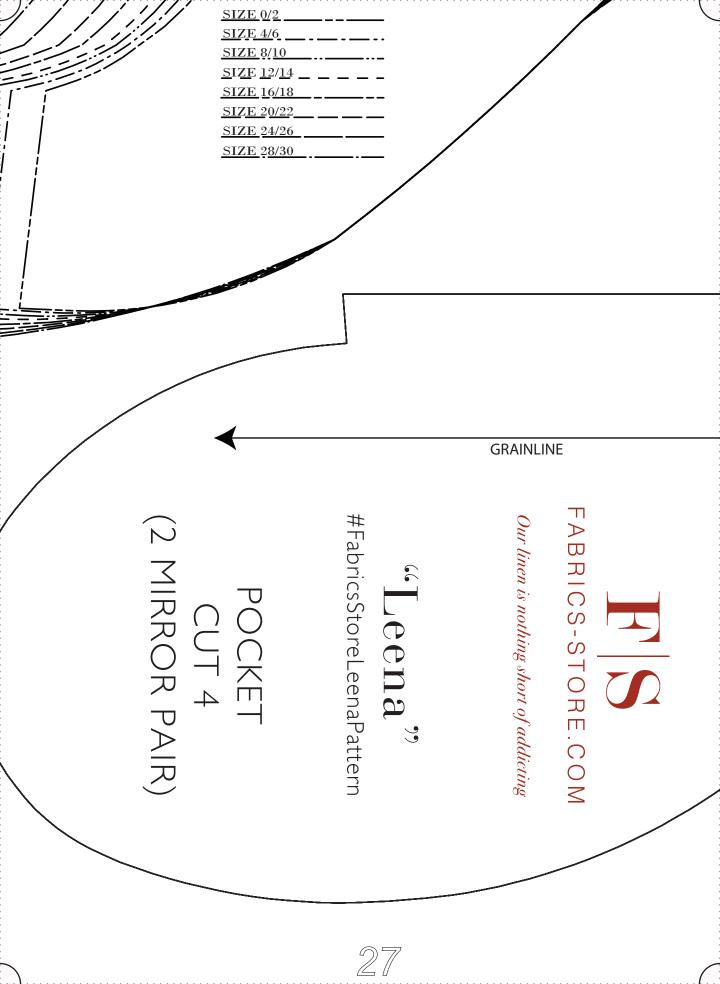


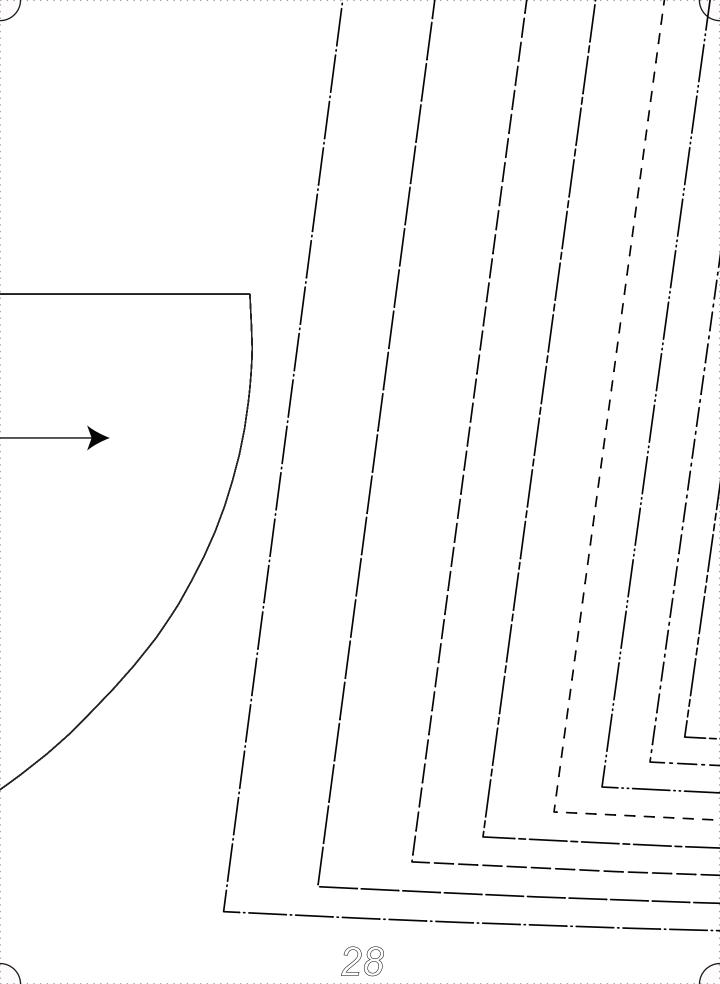












 29	

! i ! ! ! ! ! ! ! !
i i i i i i i i i i i i i i i i i i i
<u>        </u>
 !!!!!
 '
 łi¦!
 j !
90
30

# Thank you

We work hard on making our patterns beautiful enough to meet your standards.

If you feel like sharing praise or helpful criticism, please send us your comments to ask@fabrics-store.com