

Our linen is nothing short of addicting

THE INES TOP



BOXED AND CROPPED

A pretty basic boxy top in a cropped lengthsimplicity that pairs well with just about anything.

Available in Ladies Sizes 0/2 to 28/30

MASHA IS WEARING IL042 901 FS PREMIER FINISH - 100% LINEN - (5.1 OZ/YD²)



Our lovely model Masha is wearing Size 4/6.

INES PATTERN

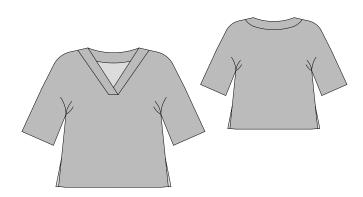
The Ines top is a pretty basic boxy top with cropped length, side slits and an interesting lapped V-neck placket. This placket is also easy to sew but it requires a bit of accuracy to get it perfect. In the tutorial, we will show you how to create this lapped V-neckline for a perfectly finished top.

Sized for ladies 0/2 to 28/30

Simple step-by-step instructions on our blog The Thread at Fabrics-Store.com

PATTERN DETAILS

#FabricsStoreInesPattern



INES PATTERN

Ladies Duo Sizes: 0/2 to 28/30

- Semi-fitted.
- Overlapping V placket.
- Dolman sleeves.
- Side slits.

SEWING INSTRUCTIONS

This pattern is featured on our blog "The Thread" at Fabrics-Store.com. There you will find step-by-step photo instructions and can ask questions, post comments, or share your progress. Simply visit: blog.fabrics-store.com and enter "Ines Pattern" in the search box.

SIZING & YARDAGE

Ladies Size Guide Based on Body Measurements in Inches								
Size	0/2 (XS)	4/6 (S)	8/10 (M)	12/14 (L)	16/18 (XL)	20/22 (2X)	24/26 (3X)	28/30 (4X)
Bust	33-34	35-36	37-38	39-40	42-44	46-48	50-52	54-56
Waist	25-26	27-28	29-30	31-32	34-36	38-40	42-44	46-48
Hip	35-36	37-38	39-40	41-42	44-46	48-50	52-54	56-58

Finished Garment Measurements - Approximate in Inches								
Size	0/2 (XS)	4/6 (S)	8/10 (M)	12/14 (L)	16/18 (XL)	20/22 (2X)	24/26 (3X)	28/30 (4X)
Bust	37	39	41.5	44	48	52	56.5	61
Waist	37	39	41.5	44	48	52	56.5	61
Hips	37	39	41.5	44	48	52	56.5	61

Estimated Yardage* - 54" Width Linen									
Size	0/2	4/6	8/10	12/14	16/18	20/22	24/26	28/30	
Yardage	2 Yards All Sizes								

*Allow up to 10% extra fabric for shrinkage

ALL SEAM ALLOWANCES ARE INCLUDED AND NOTED ON THE PATTERN AND IN THE TUTORIAL.



"Ines" Sewing Pattern

For instructions visit: blog.fabrics-store.com and enter "lnes Pattern" in the search box.

2 Inch Square to **Check Print Accuracy**

Layered PDF:
This pattern has embedded layers so you can print all sizes or a single size. See your .pdf viewers 'Layers' menu.

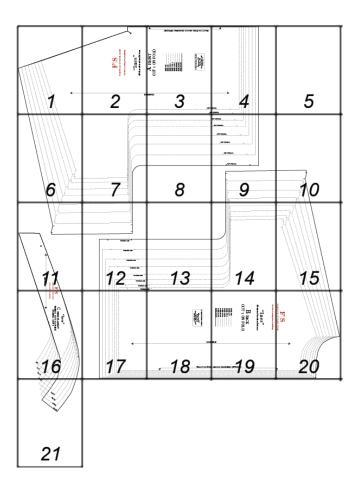
PRINT ONLY THIS PAGE FIRST TO CHECK SCALE

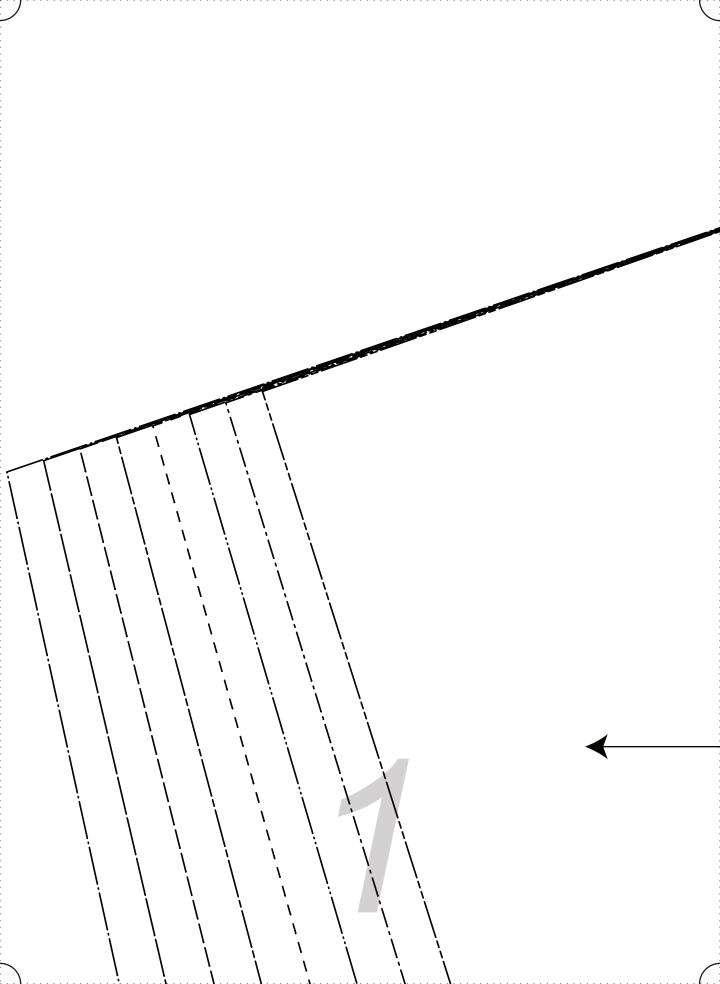
IMPORTANT! PRINT AT ACTUAL SIZE OR 100% SCALE

Formatted for paper sizes A4 and Letter.



Simply overlap the page margins and align the markings in each corner to complete the circle and tape in place.





FABRICS-STORE.COM

Our linen is nothing short of addicting

"
"
"
"
"

#FabricsStoreInesPattern



CKAINL

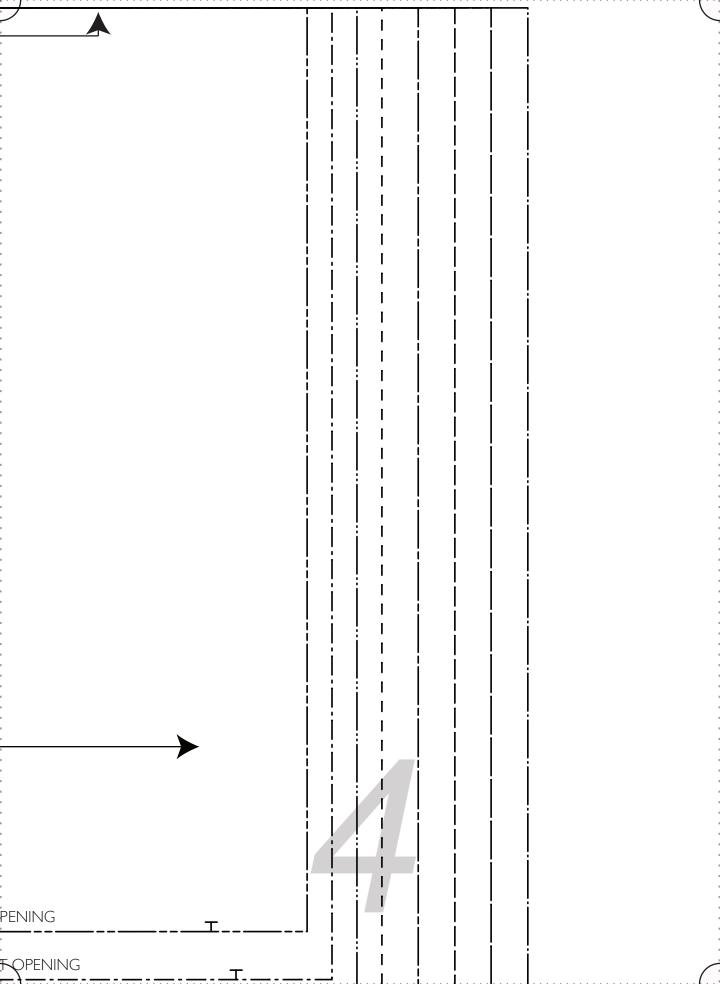
SIZE 0/2

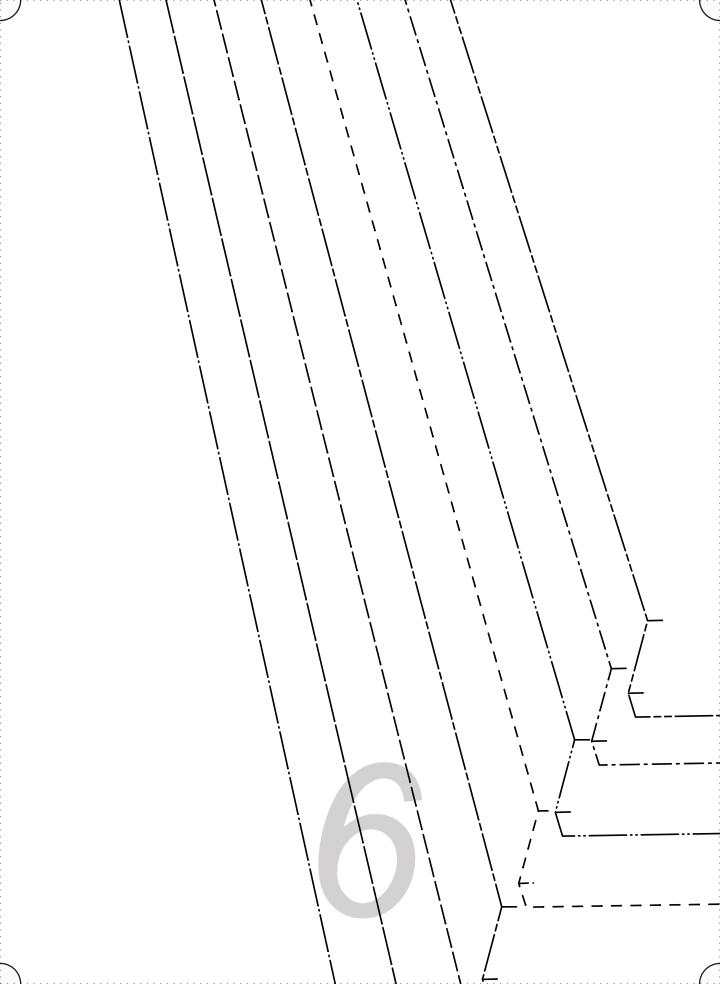
All Seam Allowances Included Main seams: 3/8" Neckline: 3/8" SIZE 12/14 SIZE 16/18 $\frac{\text{SIZE}}{\text{SIZE}} \frac{20/22}{24/26}$ SIZE 24/26 SIZE 28/30 SIZE 8/10 SIZE 4/6

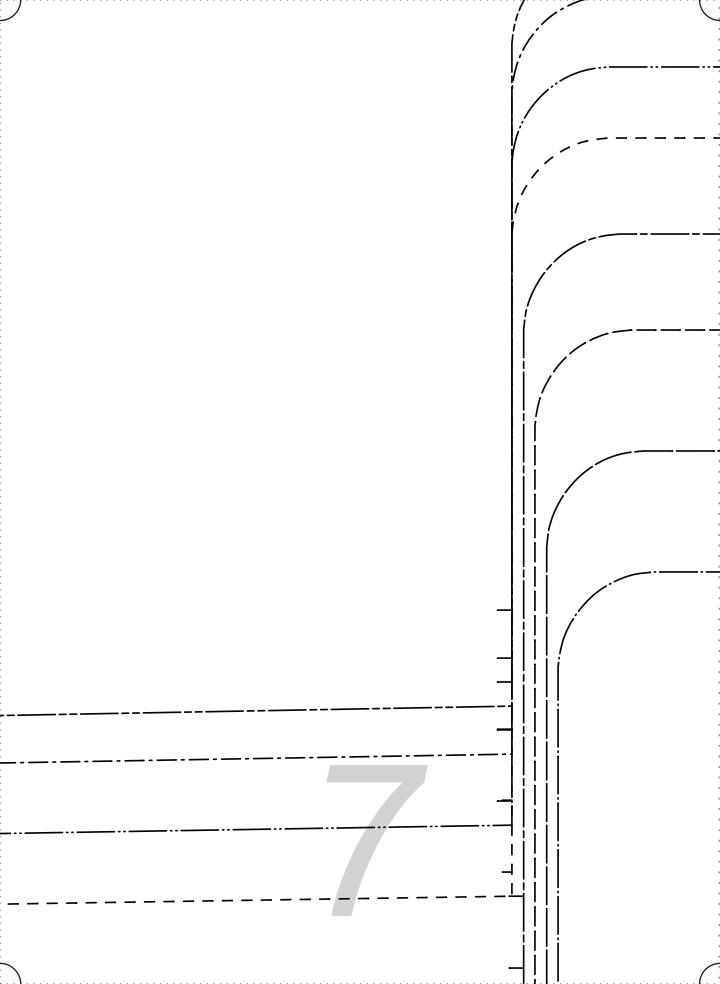
ON FOLD ALONG GRAINLINE OF FABRIC **b**FYCE


Sleeve hem: 1/4'' + 3/4''

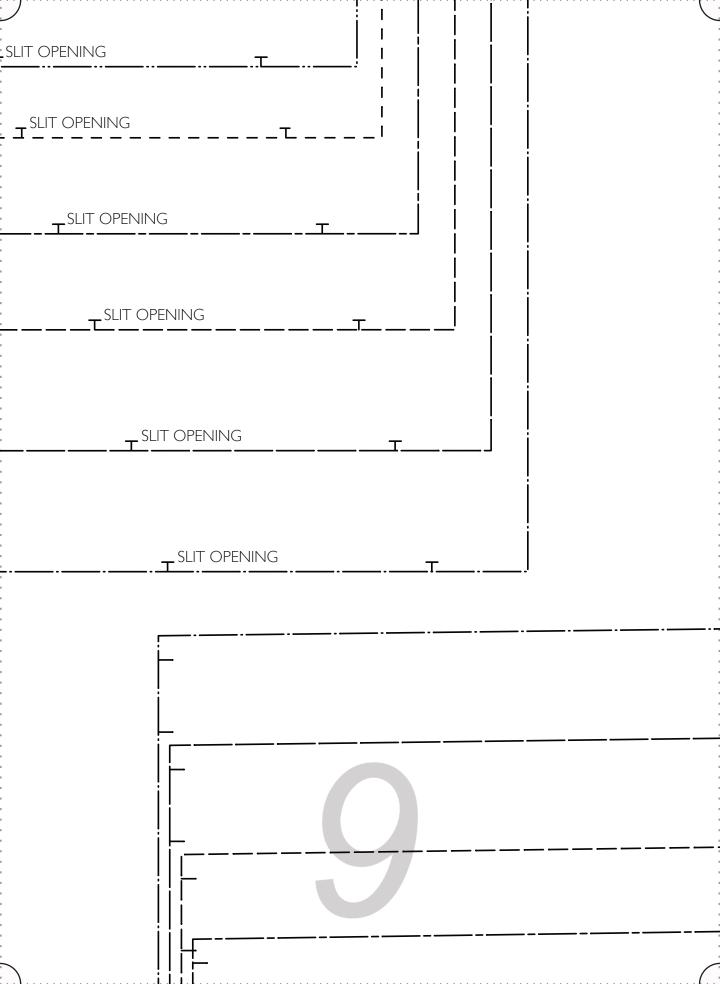
Bottom hem: 1"




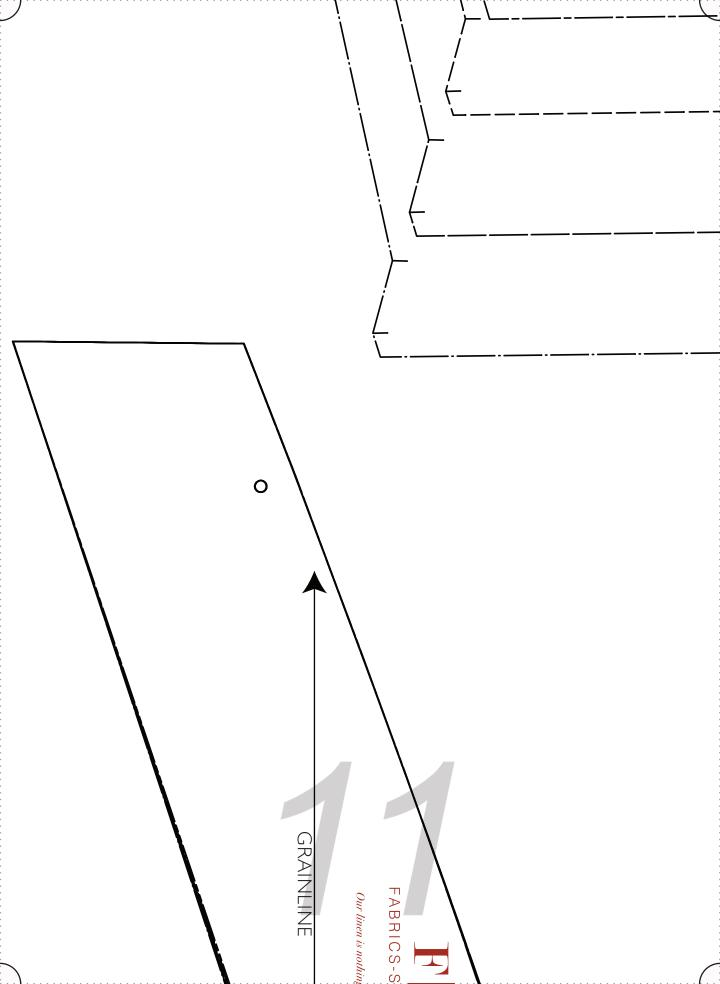


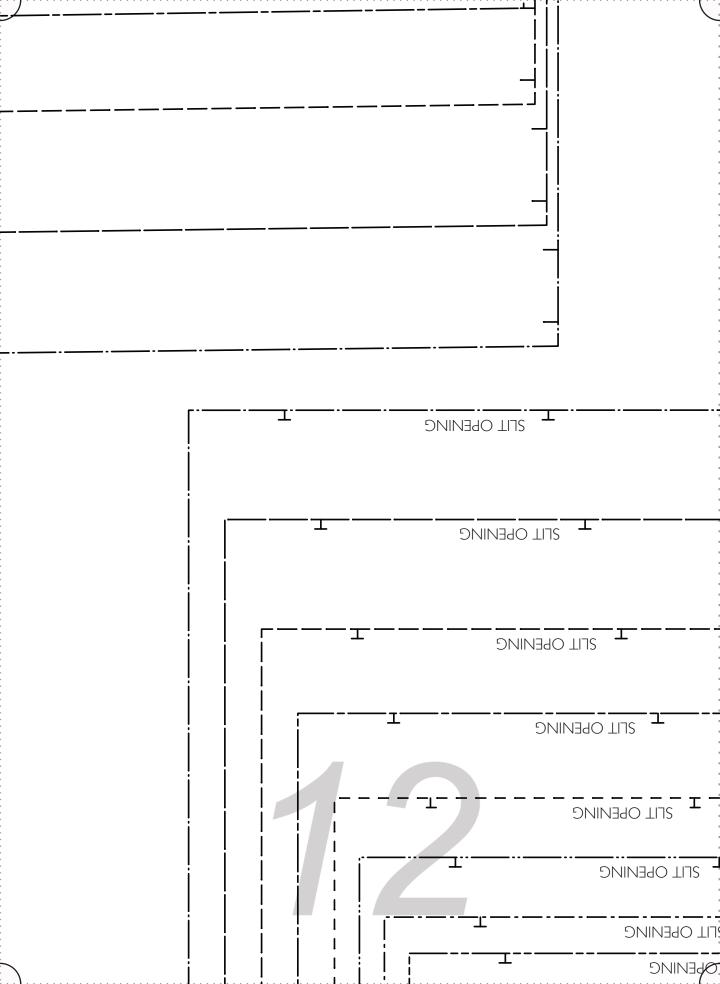





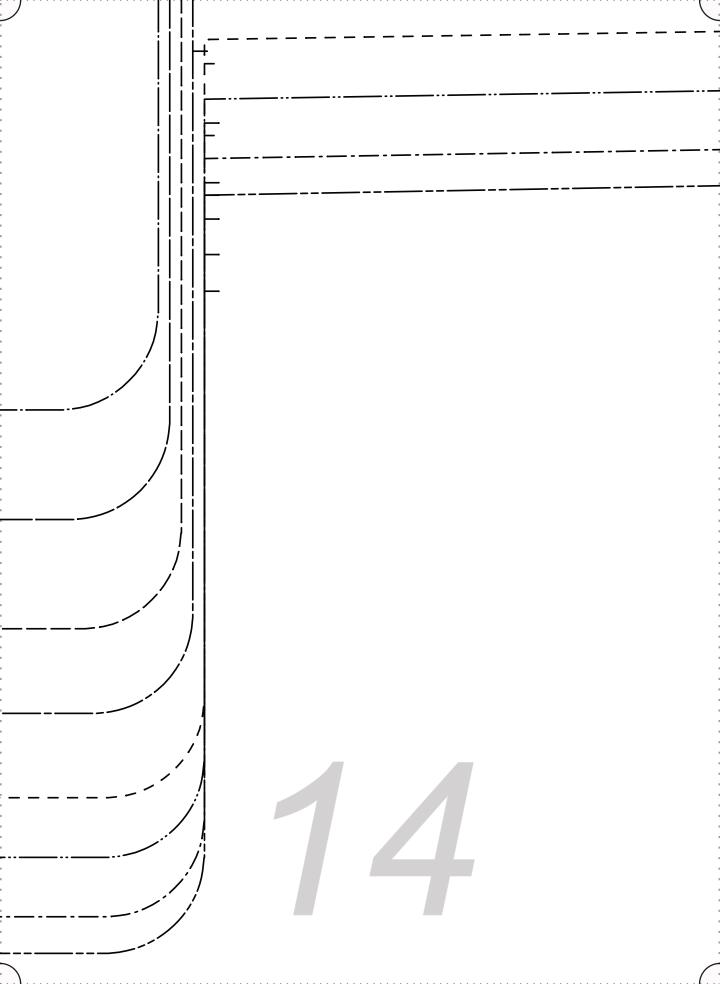


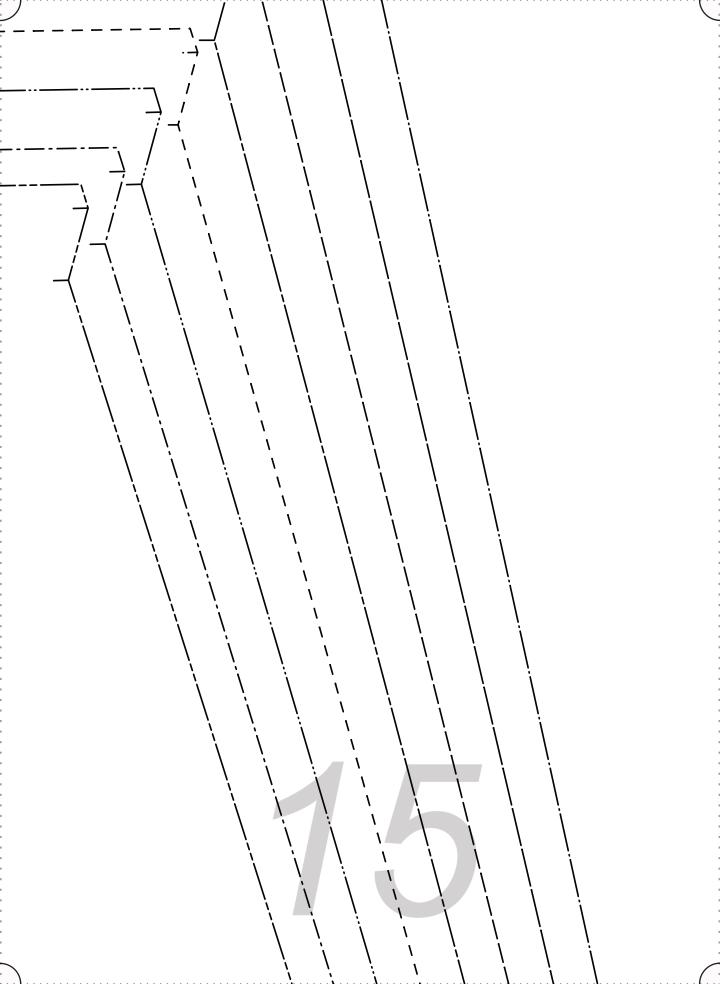


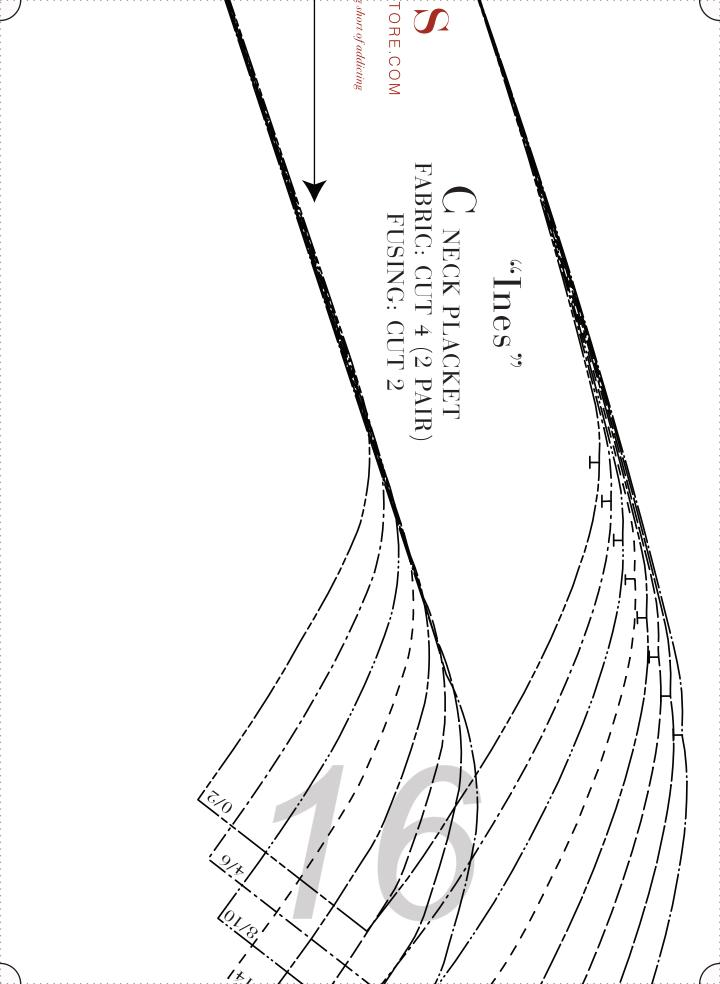


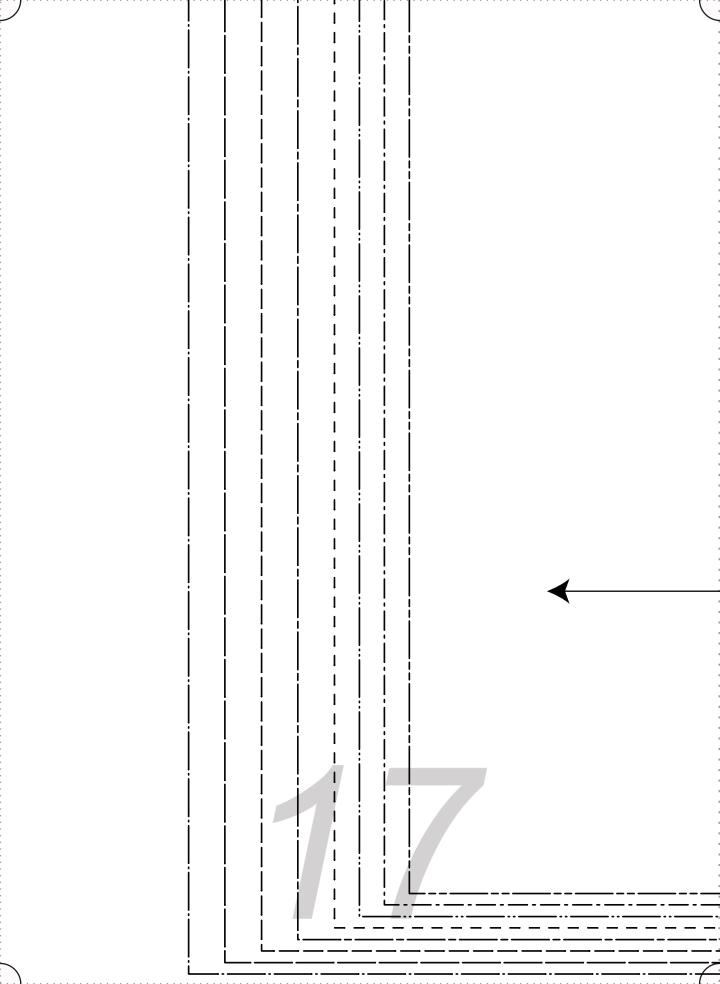














Our linen is nothing short of addicting

"Ines"

#FabricsStoreInesPattern

D BACK CUT 1 ON FOLE

NLINE

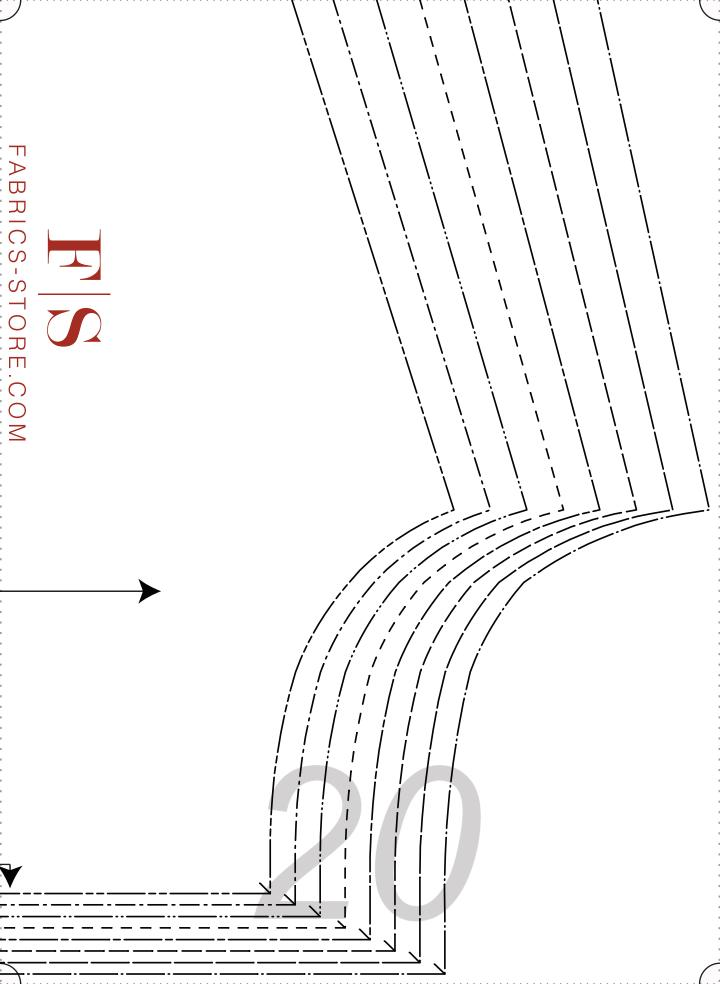
ALONG GRAINLINE OF FABRIC

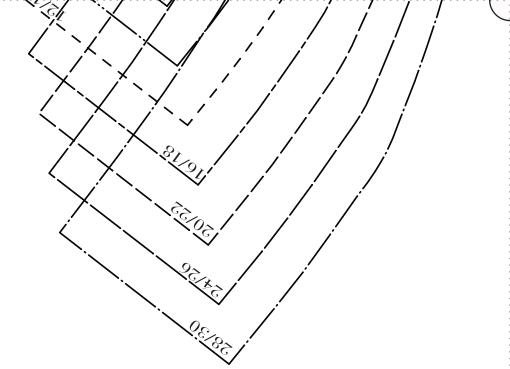
SIZE 4/6 SIZE 8/10 SIZE 12/14 SIZE 16/18 SIZE 20/22

SIZE 0/2

SIZE 24/26

SIZE 28/30





Thank you

We work hard on making our patterns beautiful enough to meet your standards.

If you feel like sharing praise or helpful criticism, please send us your comments to ask@fabrics-store.com