

Our linen is nothing short of addicting

# CASS PANT



# MINIMALIST-CHIC

Charged with the ability to skim over curvy hips and elongate the silhouette, the wide-leg culottes are as comfortable as they are versatile.

Available in Ladies Sizes 0/2 to 28/30

# CASS PATTERN

If you are interested in trying out this cool style without paying the store price tag, then our Cass Culottes sewing pattern is for you! With its high rise, wide legs, hidden inseam pockets, and elastic waistband, it is probably the most comfortable pair of culottes you'll ever own.

Sized for ladies 0/2 to 28/30


Simple step-by-step instructions on our blog The Thread @ Fabrics-Store.com MASHA IS WEARING 44C22 RIM SOFTENED - 100% LINEN - HEAVY (7.1 OZ/YD<sup>2</sup>)



Our lovely model Masha is wearing Size 4/6.

# PATTERN DETAILS

### #FabricsStoreCassPattern



## CASS PATTERN

Ladies Duo Sizes: 0/2 to 28/30

- Elastic, pull-on waistband
- High waist
- Hidden inseam pockets
- Wide legs
- Cropped length

## SEWING INSTRUCTIONS

This pattern is featured on our blog "The Thread" at Fabrics-Store.com. There you will find step-by-step photo instructions and can ask questions, post comments, or share your progress. Simply visit: blog.fabrics-store.com and enter "Cass Pattern" in the search box.

Ladies Size Guide Based on Body Measurements in Inches								
Size	0/2	4/6	8/10	12/14	16/18	20/22	24/26	28/30
Bust	33-34	35-36	37-38	39-40	42-44	46-48	50-52	54-56
Waist	25-26	27-28	29-30	31-32	34-36	38-40	42-44	46-48
Hip	35-36	37-38	39-40	41-42	44-46	48-50	52-54	56-58

## SIZING & YARDAGE

#### Finished Garment Measurements - Approximate in Inches

Size	0/2	4/6	8/10	12/14	16/18	20/22	24/26	28/30
Waist*	36	38	40.5	43	47	51	55.5	60
Hips	37	39	41.5	44	48	52	57.25	62.5
Inseam	23	23	23	23	23	23	23	23

\*Elastic waistband- fit to preference.

#### Estimated Yardage - 54" Width Linen

Size	0/2	4/6	8/10	12/14	16/18	20/22	24/26	28/30		
Yardage*	2 yards			2.75 yards						

\*Allow up to 10% extra fabric for shrinkage.

ALL SEAM ALLOWANCES ARE INCLUDED AND NOTED ON THE PATTERN AND IN THE TUTORIAL.



## "Cass" Sewing Pattern

For instructions visit: blog.fabrics-store.com and enter "Cass Pattern" in the search box.

2 Inch Square to Check Print Accuracy

#### PRINT ONLY THIS PAGE FIRST TO CHECK SCALE IMPORTANT! PRINT AT ACTUAL SIZE, 100%, OR NO SCALING.

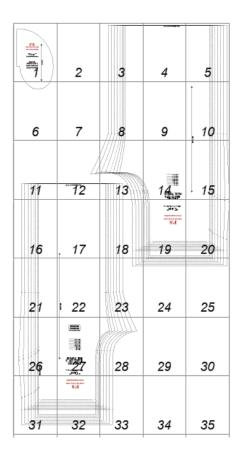
#### Formatted for paper sizes A4 and Letter.

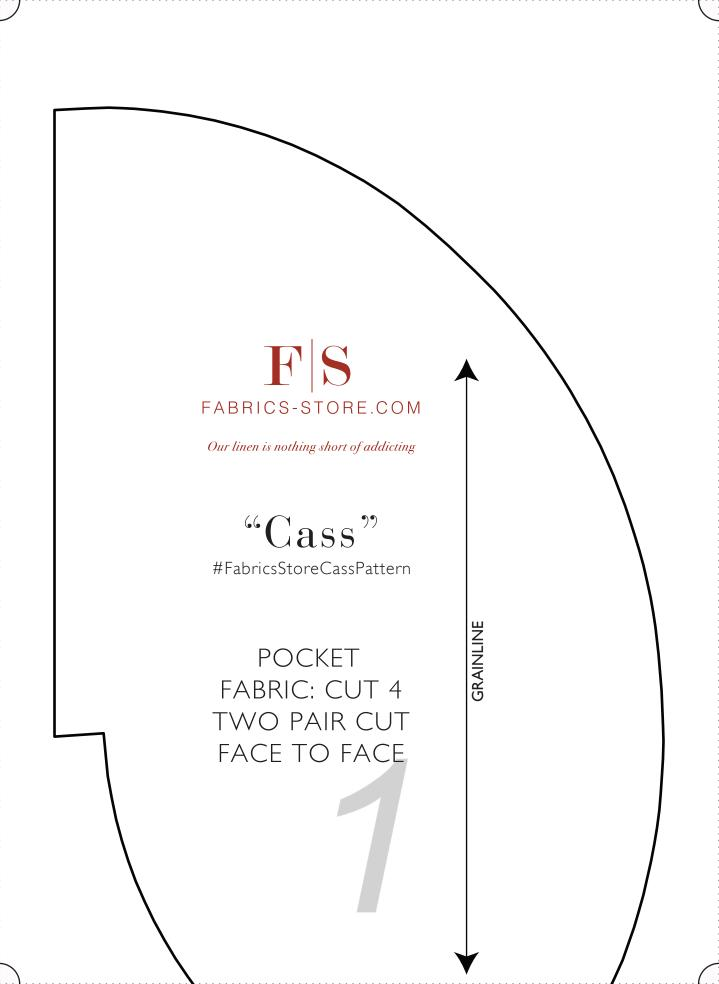


Simply overlap the page margins and align the markings in each corner to complete the circle and tape in place.


### Layered PDF:

This pattern has embedded layers so you can print all sizes or a single size. See your .pdf viewers 'Layers' menu.



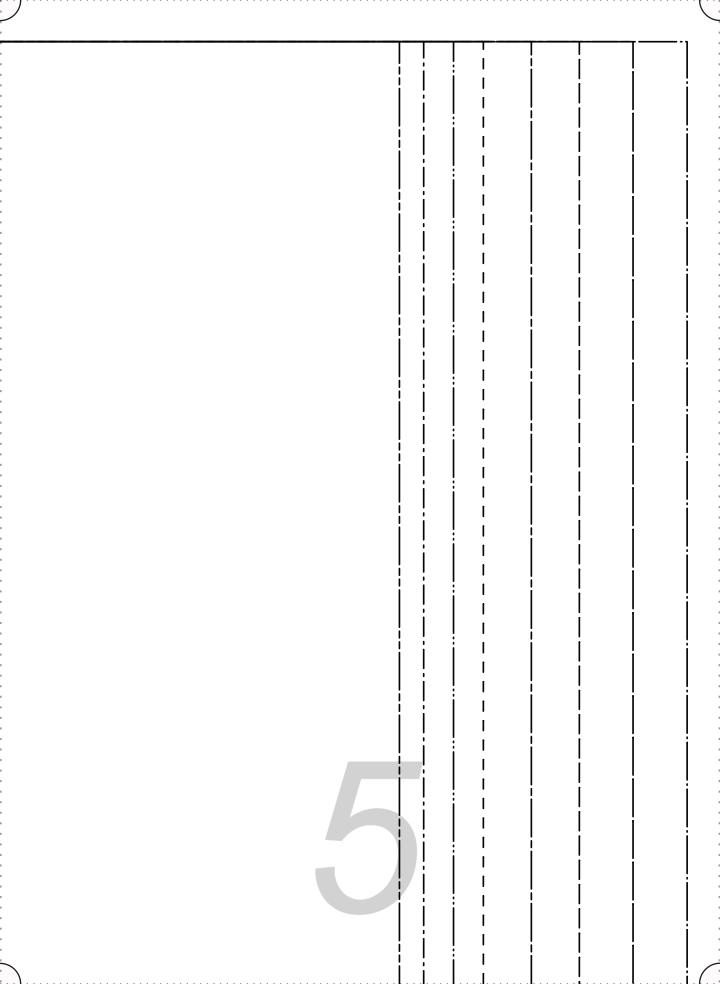







"½ | + "¼ mut-slduoO :msH

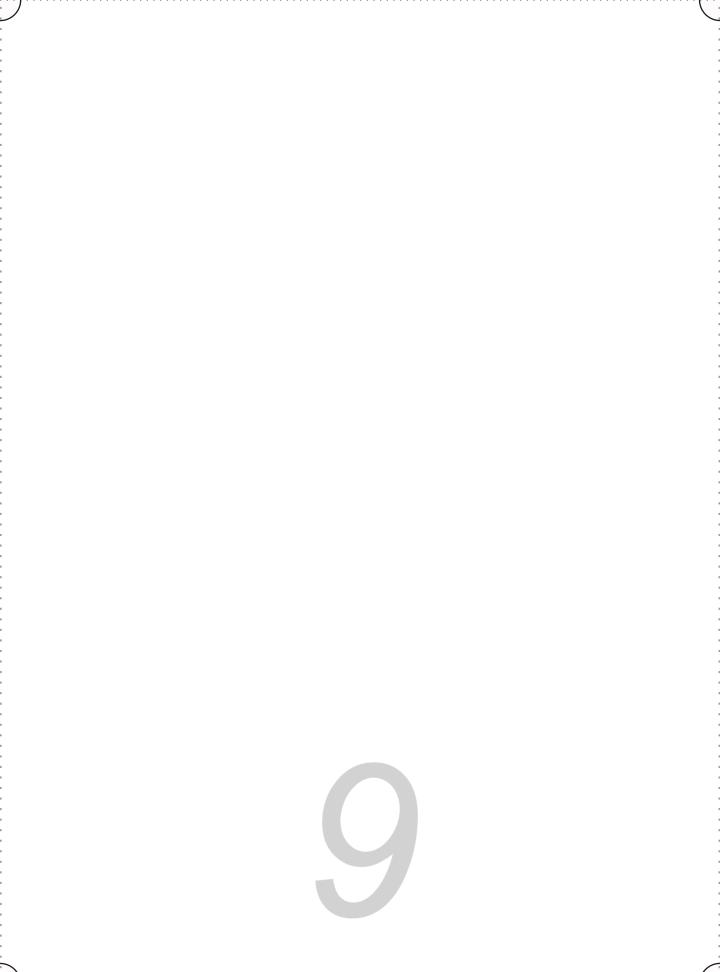





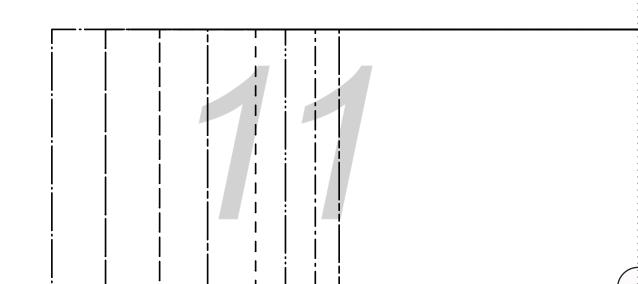





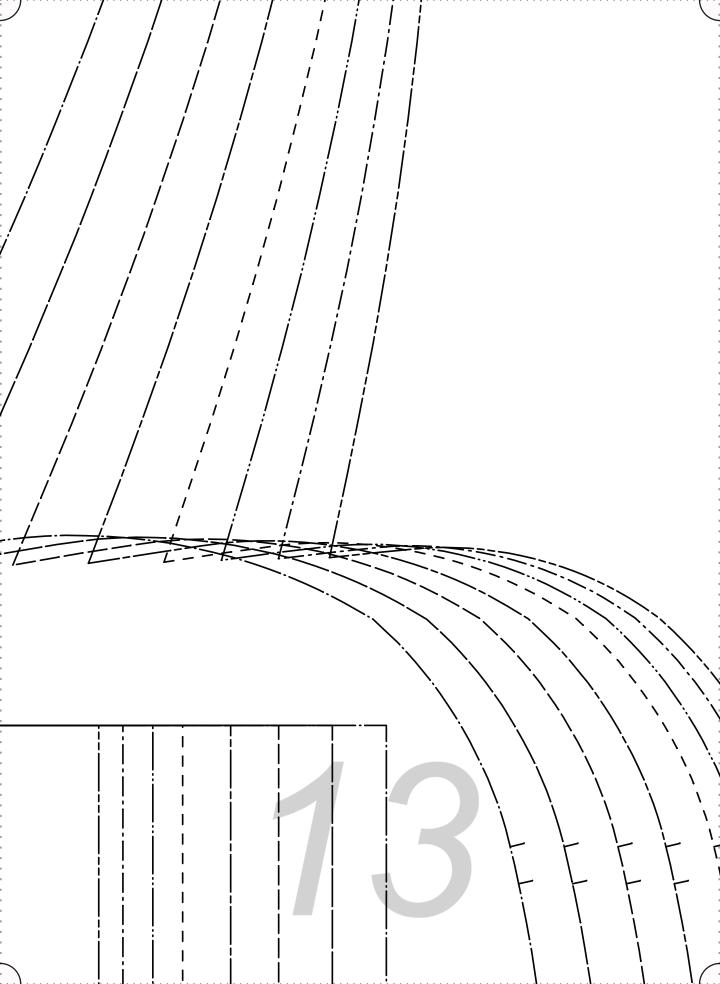








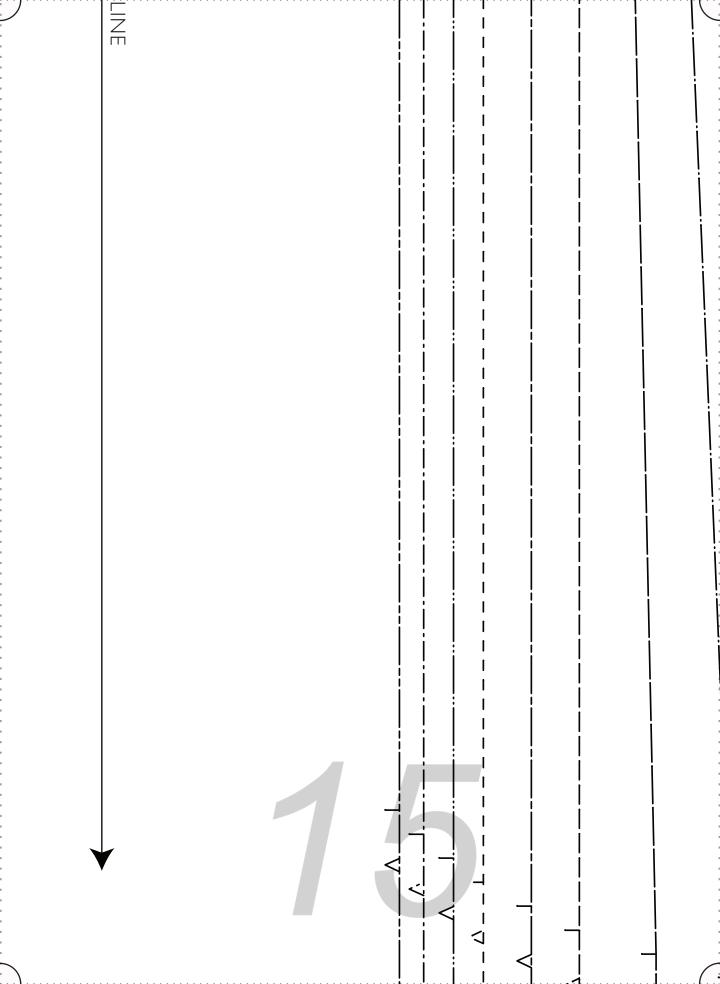





# EVCE-LO-EVCE EVBBIC: COL 5 RVCK FFC


۲ ۱


81ZE 58/30
 81ZE 54/59
 <u> </u>
 81/91 3ZIS
 SIZE 15/14
 8710 SIZE 8/10
 815E <del>4</del> /6
 81ZE 0/5

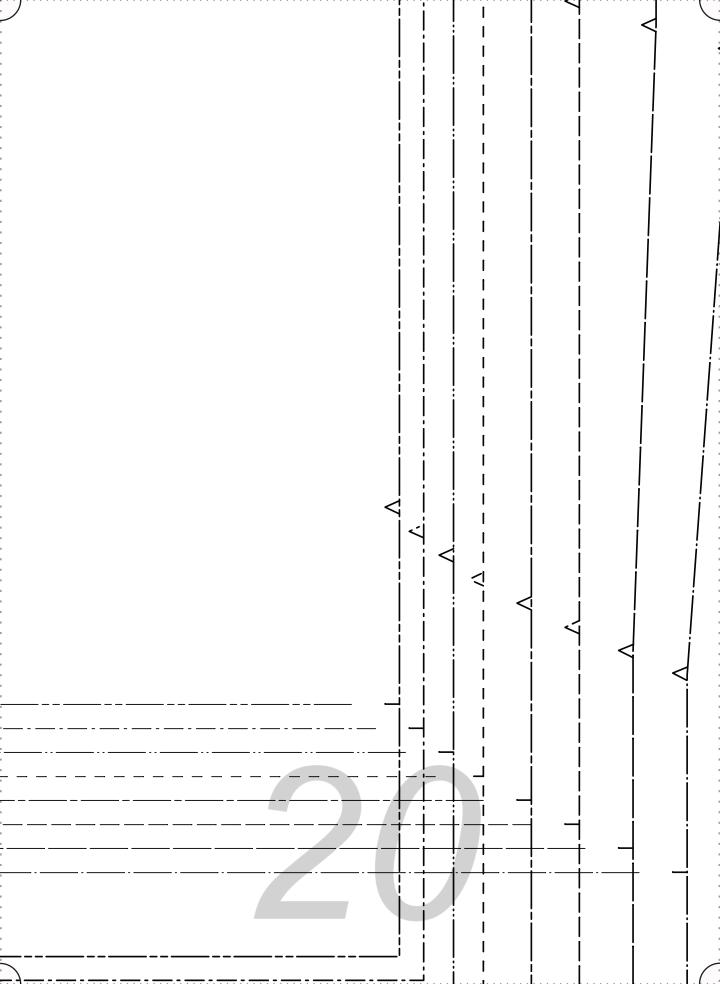


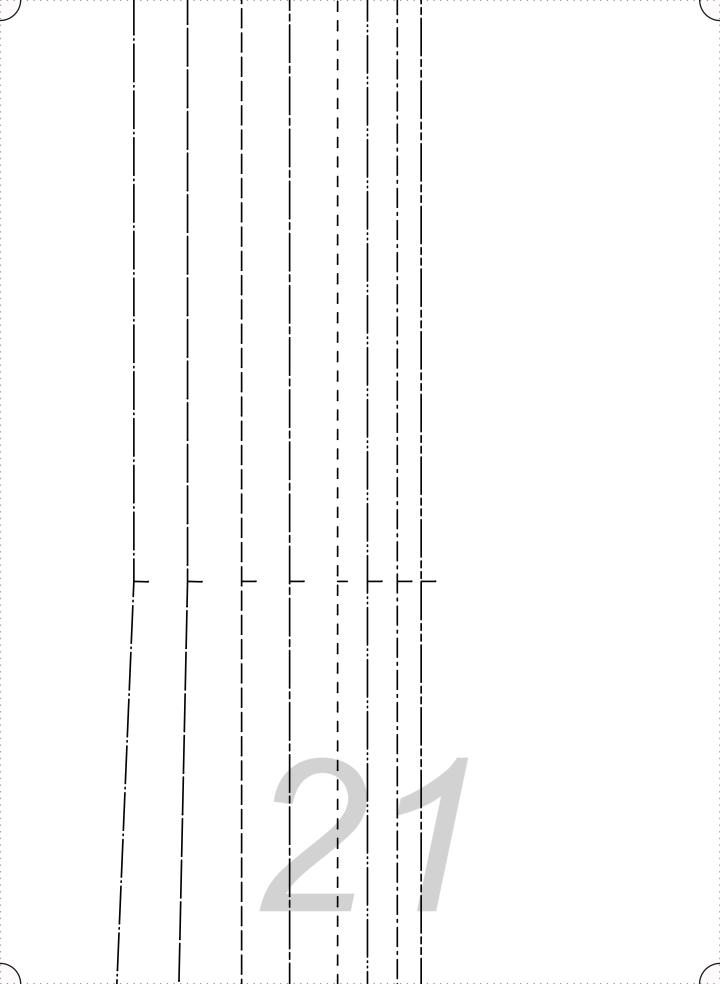




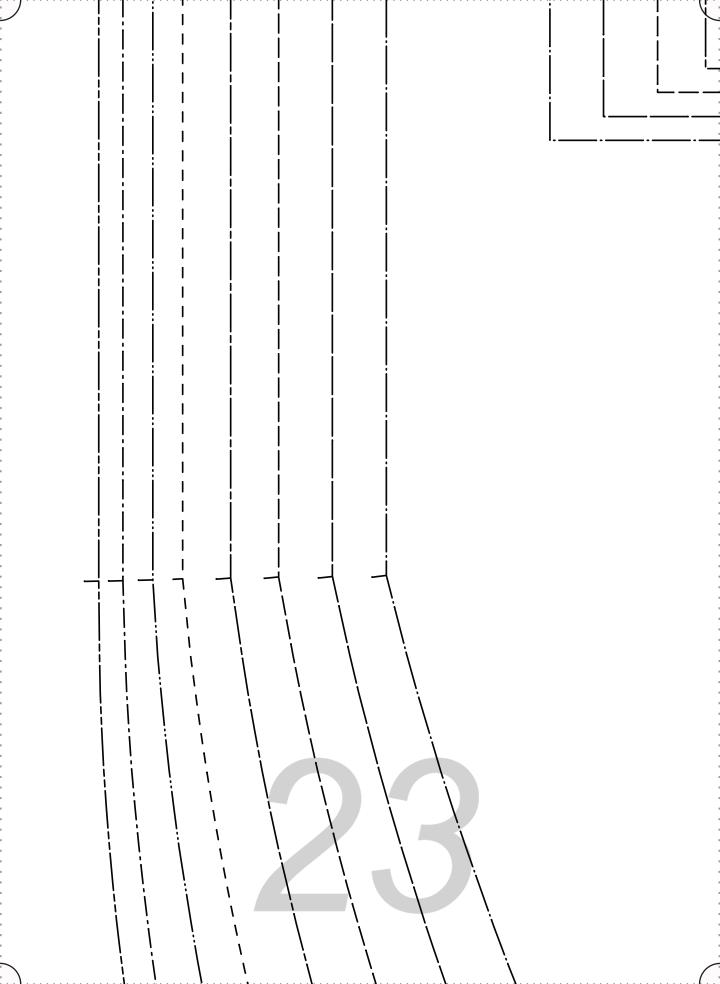






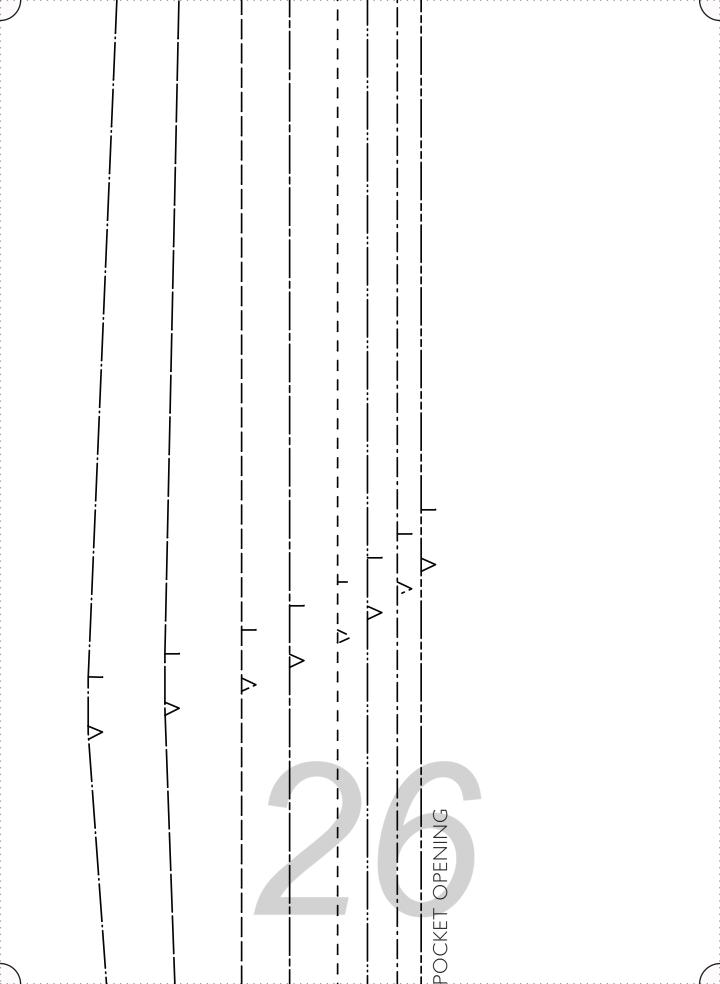






$\mathcal{I}$	1						 		
	1	··· .	•••		 		 		
					 	· – – –	 · – – – ·		
		<u> </u>			 		 		
				•	 		 <u> </u>		
					 •		 	• ——— • ——	
									(
1									1

2	 . <u> </u>	Ī	
	 J		
	 	J	
	 		- 




# "Cass"

#FabricsStoreCassPattern

# EVCE-LO-EVCE EVBBIC: COL 5 EBONL FEC


 81ZE 58/30
 8IZE 54/59
 ZIZE 50/55
 8IZE 19/18
 SIZE 15/14
 812E 8/10
 SIZE <del>/</del> /9
 SIZE 0/5

the instruction booklet. noted on pattern or in are 3/8" unless otherwise Seam allowances (s.a.) bebuloni seongwollA mge2 llA










Buito to trock guidton si noni TuO

EABRICS-STORE.COM







# Thank you

We work hard on making our patterns beautiful enough to meet your standards.

If you feel like sharing praise or helpful criticism, please send us your comments to ask@fabrics-store.com