

Our linen is nothing short of addicting

AJA DRESS



TAKE THE PLUNGE

With its deep and flattering neckline, flowy maxi skirt and a sexy front slit, it's guaranteed to turn heads and highlight your best assets.

Available in Ladies Sizes 0/2 to 28/30

AJA PATTERN

Aja is versatile and effortless, suitable for a casual night out or a big occasion. This pattern is suitable for advanced beginners and features such details as a concealed button placket, lined bodice, inseam pockets, and a gathered skirt.

Sized for ladies 0/2 to 28/30

Simple step-by-step instructions on our blog The Thread at Fabrics-Store.com


MASHA IS WEARING IL019 COBALT SOFTENED - 100% LINEN - (5.3 OZ/YD²)



Our lovely model Masha is wearing Size 4/6.

PATTERN DETAILS

#FabricsStoreAjaPattern



AJA PATTERN

Ladies Duo Sizes: 0/2 to 28/30

- Loose fitting.
- Cinched waistband.
- Plunging neckline.
- Gathered skirt.
- Side pockets.

SEWING INSTRUCTIONS

This pattern is featured on our blog "The Thread" at Fabrics-Store.com. There you will find step-by-step photo instructions and can ask questions, post comments, or share your progress. Simply visit: blog.fabrics-store.com and enter "Aja Pattern" in the search box.

SIZING & YARDAGE

Ladies Size Guide Based on Body Measurements in Inches								
Size	0/2 (XS)	4/6 (S)	8/10 (M)	12/14 (L)	16/18 (XL)	20/22 (2X)	24/26 (3X)	28/30 (4X)
Bust	33-34	35-36	37-38	39-40	42-44	46-48	50-52	54-56
Waist	25-26	27-28	29-30	31-32	34-36	38-40	42-44	46-48
Hip	35-36	37-38	39-40	41-42	44-46	48-50	52-54	56-58

Finished Garment Measurements - Approximate in Inches								
Size	0/2 (XS)	4/6 (S)	8/10 (M)	12/14 (L)	16/18 (XL)	20/22 (2X)	24/26 (3X)	28/30 (4X)
Bust	35	37	39.5	42	46	50	54.5	59
Waist	28	30	32.5	35	39	43	47.5	52
Hips	48	50	52.5	55	59	63	67.5	72

			Estimated Y	ardage* - 54"	Width Linen			
Size	0/2	4/6	8/10	12/14	16/18	20/22	24/26	28/30
Yardage	3 Yards All Sizes							

*Allow up to 10% extra fabric for shrinkage

ALL SEAM ALLOWANCES ARE INCLUDED AND NOTED ON THE PATTERN AND IN THE TUTORIAL.



"Aja" Sewing Pattern

For instructions visit: blog.fabrics-store.com and enter "Aja Pattern" in the search box.

2 Inch Square to Check Print Accuracy

Layered PDF:

This pattern has embedded layers so you can print all sizes or a single size. See your .pdf viewers 'Layers' menu.

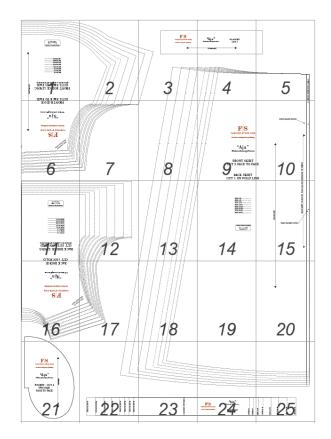
PRINT ONLY THIS PAGE FIRST TO CHECK SCALE

IMPORTANT! PRINT AT ACTUAL SIZE OR 100% SCALE

Formatted for paper sizes A4 and Letter.



Simply overlap the page margins and align the markings in each corner to complete the circle and tape in place.

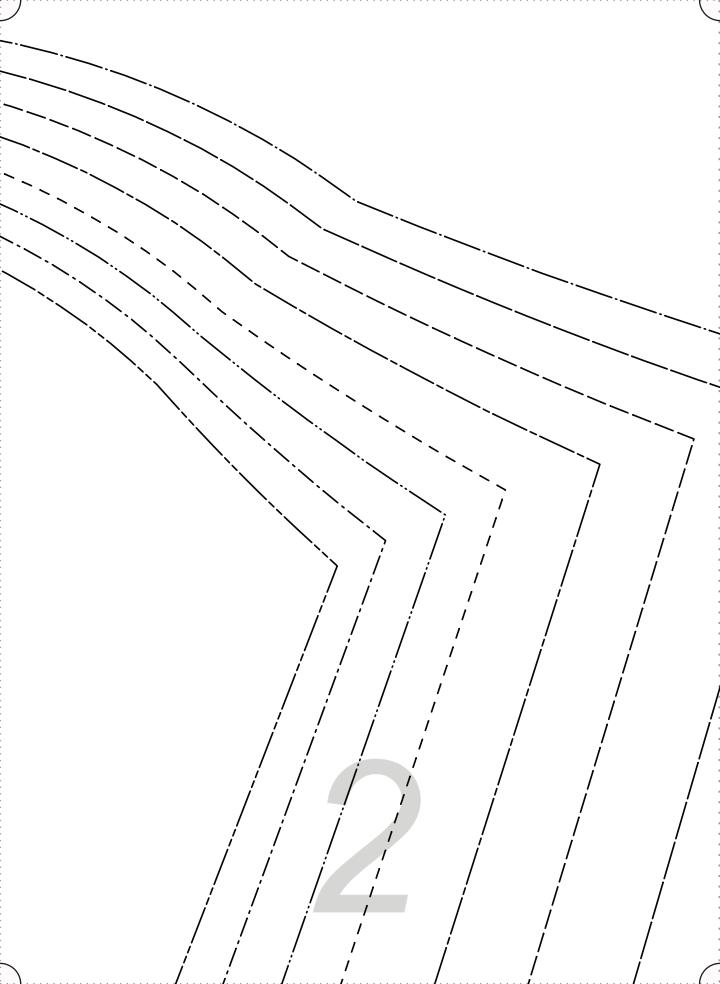



(SEE NECK & ARMHOLE TRIM LINES) CUT 2 FACE TO FACE FRONT BODICE LINING

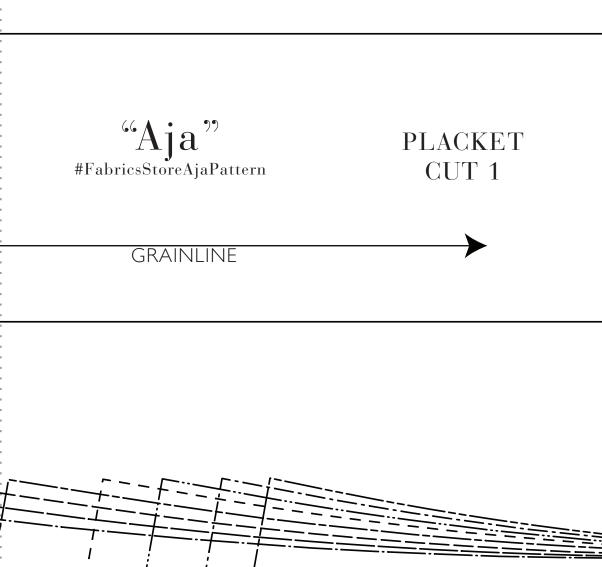
COL 5 EVCE LO EVCE

SISE 58/30
SISE 54/50
SISE 50/55
SISE 16/18
SISE 15/14
SISE 8/10
SISE 4/0

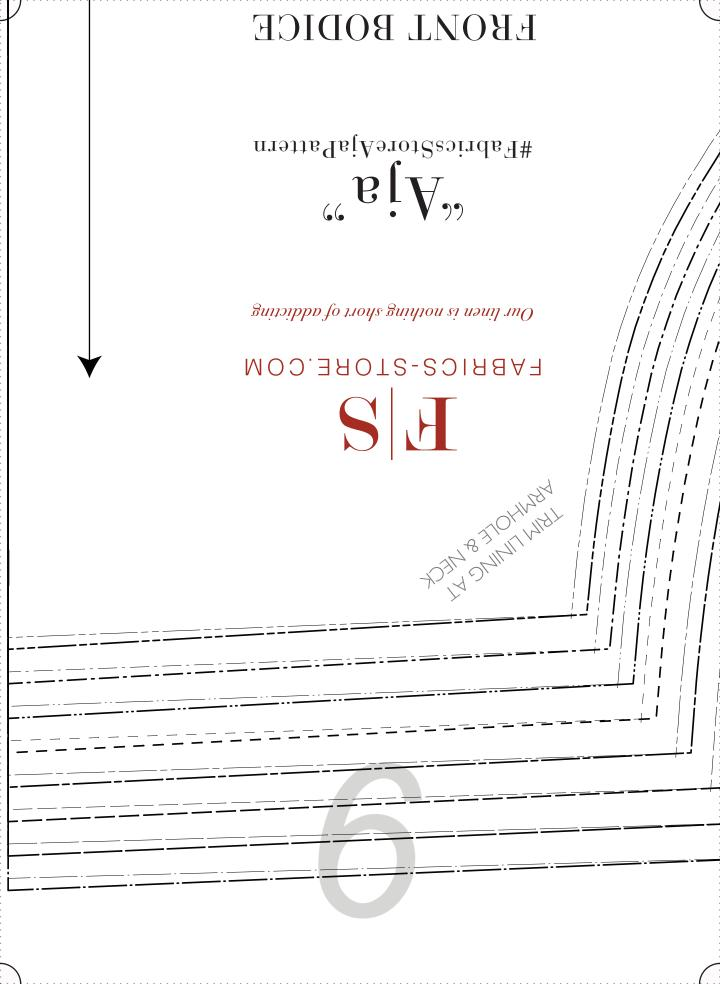
Main seams: 3\8"
"I :man mottod




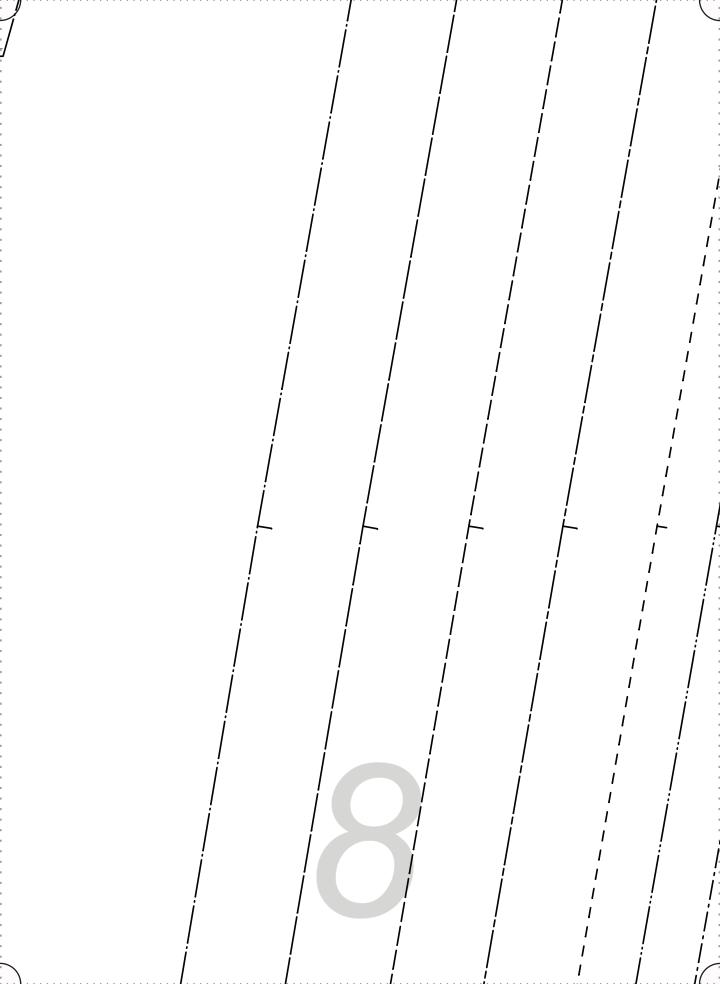




5







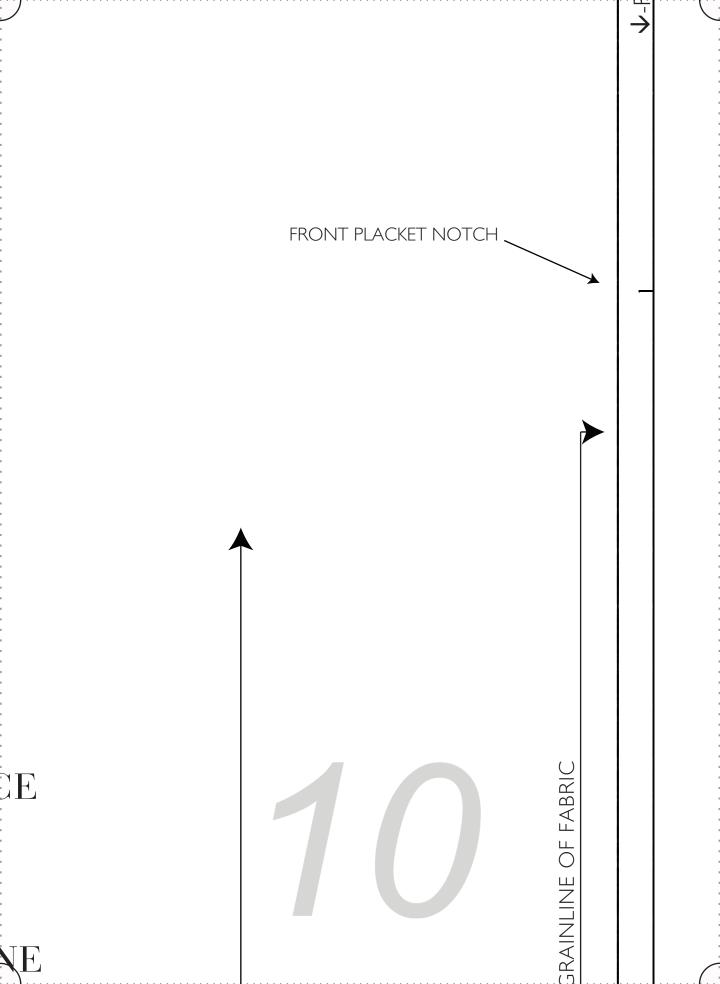


Our linen is nothing short of addicting

"Aja" #FabricsStoreAjaPattern

FRONT SKIRT
CUT 2 FACE TO FACE

BACK SKIRT CUT 1 ON FOLD I



SISE 58/30
SISE 54/50
SISE 50/55
SISE 16/18
SISE 15/14
SISE 8/10

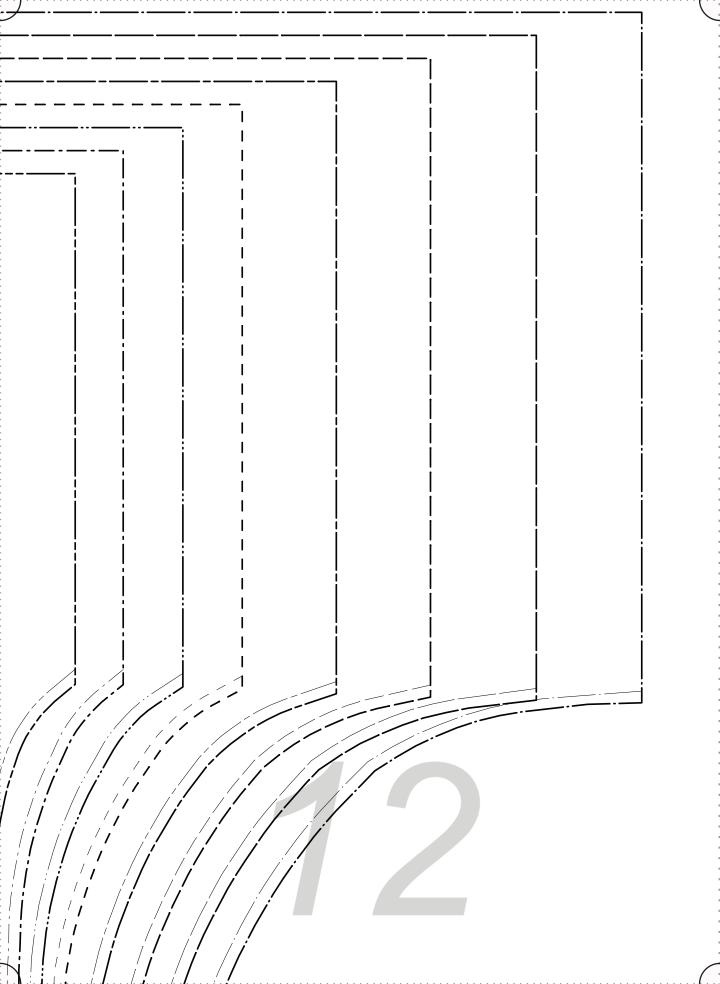
SISE 4/9


Main seams: 3/8" Bottom hem: 1"

All Seam Allowances Included

(SEE NECK & VEWHOLE TRIM LINES)
CUT CUT 1 ON FOLD
BACK BODICE LINING

COL I ON EOLD





SIZE 0/2
SIZE 4/6
SIZE 8/10
SIZE 12/14
SIZE 16/18
SIZE 20/22
SIZE 24/26
SIZE 28/30

All Seam Allowances Included

Main seams: 3/8" Bottom hem: 1"

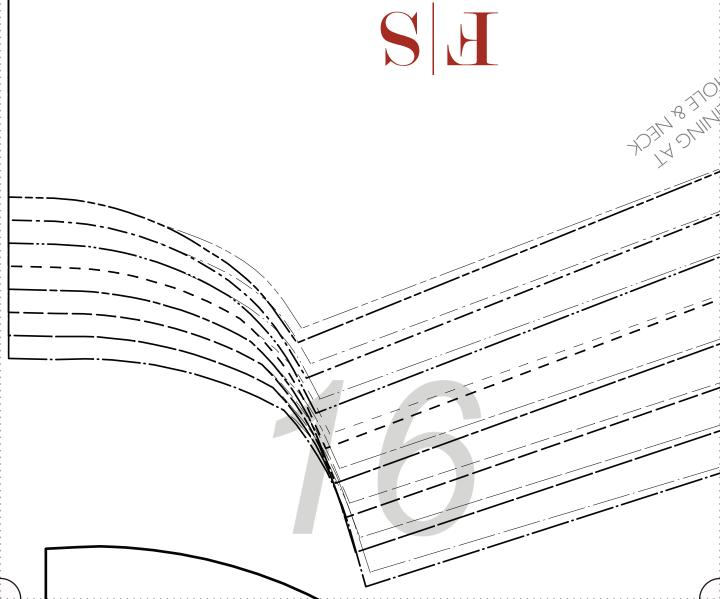


GRAINLINE

BACK SKIRT: PLACE ON FOLD ALONG

FRONT PLACKET NOTCH

15





FABRICS-STORE.COM

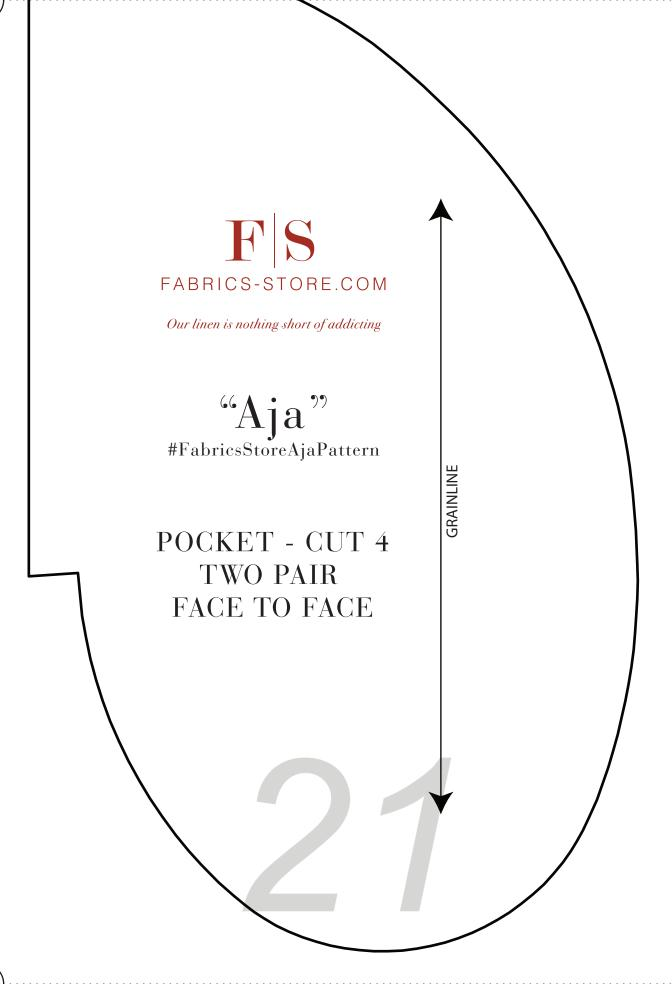
Surrippo fo more surrived in a more surrived and surrived surrived

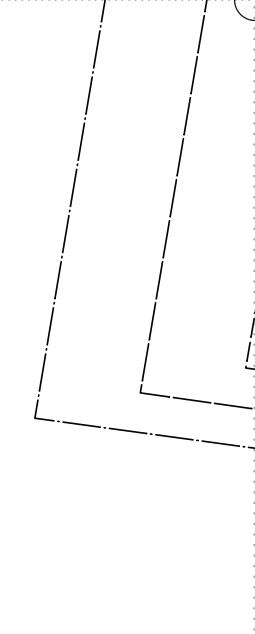
#FabricsStoreAjaPattern "B[A"

BYCK BODICE









PLACE ON FOLD

PLACE ON FOLD

PLACE ON FOLD


_ PLACE ON FOLD_


PLACE ON FOLD

PL
<u>ICE</u>
<u>Q</u>
FOL

<u>PLACE ON FOLD</u>

PLACE ON FOLD





 $\underline{\text{SIZE}} \underline{12/14}$ SIZE 20/22SIZE 24/26 SIZE 28/30 SIZE 8/10

Thank you

We work hard on making our patterns beautiful enough to meet your standards.

If you feel like sharing praise or helpful criticism, please send us your comments to ask@fabrics-store.com