

Our linen is nothing short of addicting

GIORGI PINAFORE



NOSTALGIC MEMORIES

We are sure that the word pinafore brings back memories of school days and simpler times, but pinafores are actually making a big come back!

Available in Ladies Sizes 0/2 to 28/30

GIORGI PATTERN

Comfortable and versatile, with adjustable straps and two hand patch pockets, it will become your favorite layering piece this season. It will look lovely worn with a long sleeve top or a turtleneck underneath.

Sized for ladies 0/2 to 28/30

Simple step-by-step instructions on our blog The Thread @ Fabrics-Store.com

MASHA IS WEARING IL019 NINE IRON SOFTENED MEDIUM WEIGHT LINEN





Our lovely model Masha is wearing Size 4/6.

PATTERN DETAILS

#FabricsStoreGiorgiPattern



GIORGI PATTERN

Ladies Duo Sizes: 0/2 to 28/30

- Fitted waist yoke.
- Bib with straps
- Full gathered skirt
- Front Pockets
- Side button closure

SEWING INSTRUCTIONS

This pattern is featured on our blog "The Thread" at Fabrics-Store.com. There you will find step-by-step photo instructions and can ask questions, post comments, or share your progress. Simply visit: blog.fabrics-store.com and enter "Giorgi Pattern" in the search box.

SIZING & YARDAGE

Ladies Size Guide Based on Body Measurements in Inches								
Size	0/2	4/6	8/10	12/14	16/18	20/22	24/26	28/30
Bust	33-34	35-36	37-38	39-40	42-44	46-48	50-52	54-56
Waist	25-26	27-28	29-30	31-32	34-36	38-40	42-44	46-48
Hip	35-36	37-38	39-40	41-42	44-46	48-50	52-54	56-58

Finished Garment Measurements - Approximate in Inches								
Size	0/2	4/6	8/10	12/14	16/18	20/22	24/26	28/30
Waist	25.5	27.5	30	32.5	36.5	40.5	45	49.5
Hips *	62	64	66.5	69	73	77	81.5	86

^{*} Hip measurement includes generous ease gathered into waist yoke.

Estimated Yardage - 54" Width Linen*								
Size	0/2	4/6	8/10	12/14	16/18	20/22	24/26	28/30
Yardage*	2 Yards			2.75 Yards				

*Allow up to 10% extra fabric for shrinkage

ALL SEAM ALLOWANCES ARE INCLUDED AND NOTED ON THE PATTERN AND IN THE TUTORIAL.



"Giorgi" Sewing Pattern

For instructions visit: blog.fabrics-store.com and enter "Giorgi Pattern" in the search box.

2 Inch Square to Check Print Accuracy

Layered PDF:

This pattern has embedded layers so you can print all sizes or a single size. See your .pdf viewers 'Layers' menu.

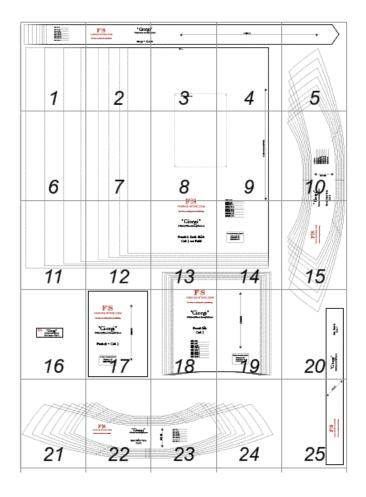
PRINT ONLY THIS PAGE FIRST TO CHECK SCALE

IMPORTANT! PRINT AT ACTUAL SIZE OR 100% SCALE

Formatted for paper sizes A4 and Letter.



Simply overlap the page margins and align the markings in each corner to complete the circle and tape in place.




/ 	 	
	SIZE 0/2 SIZE 4/6 SIZE 8/10 SIZE 12/14 SIZE 16/18 SIZE 20/22 SIZE 24/26 SIZE 28/30	
)		

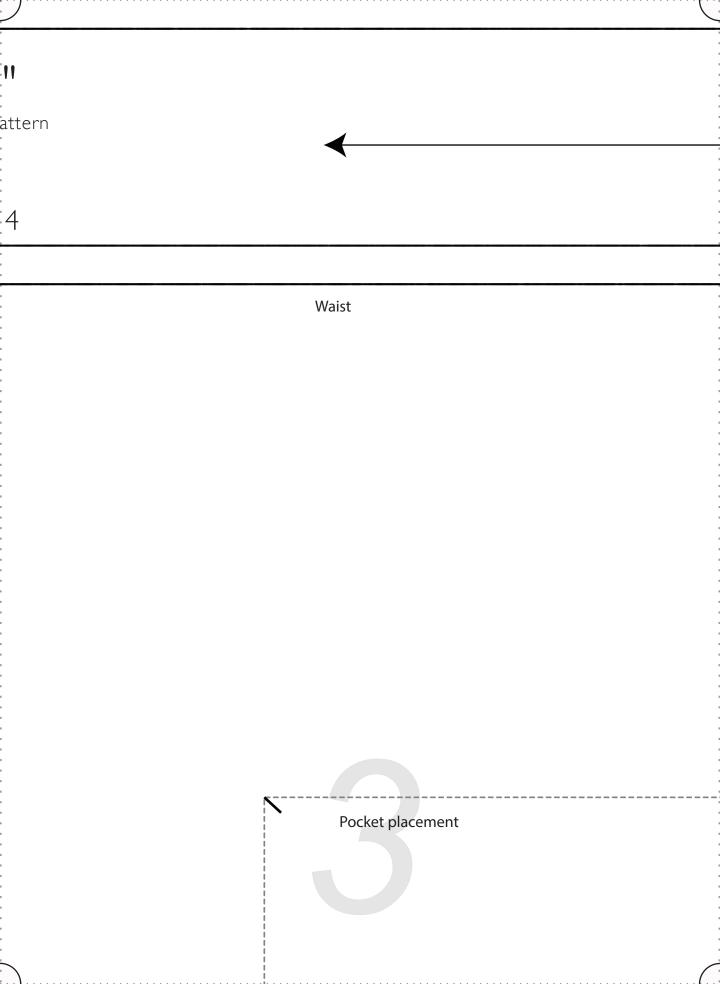
(

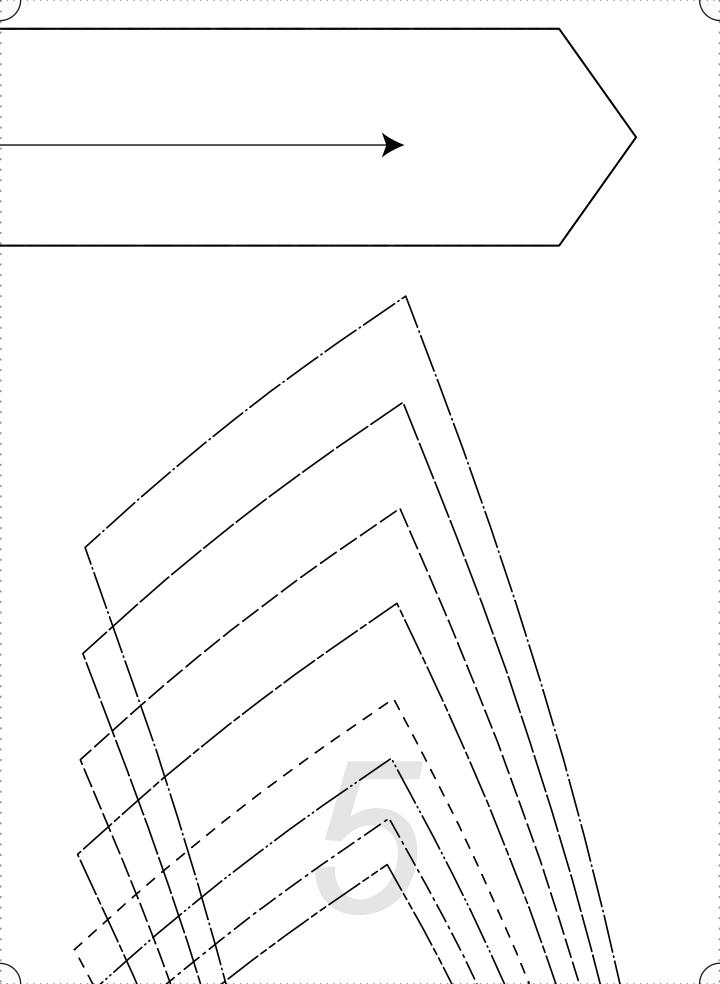


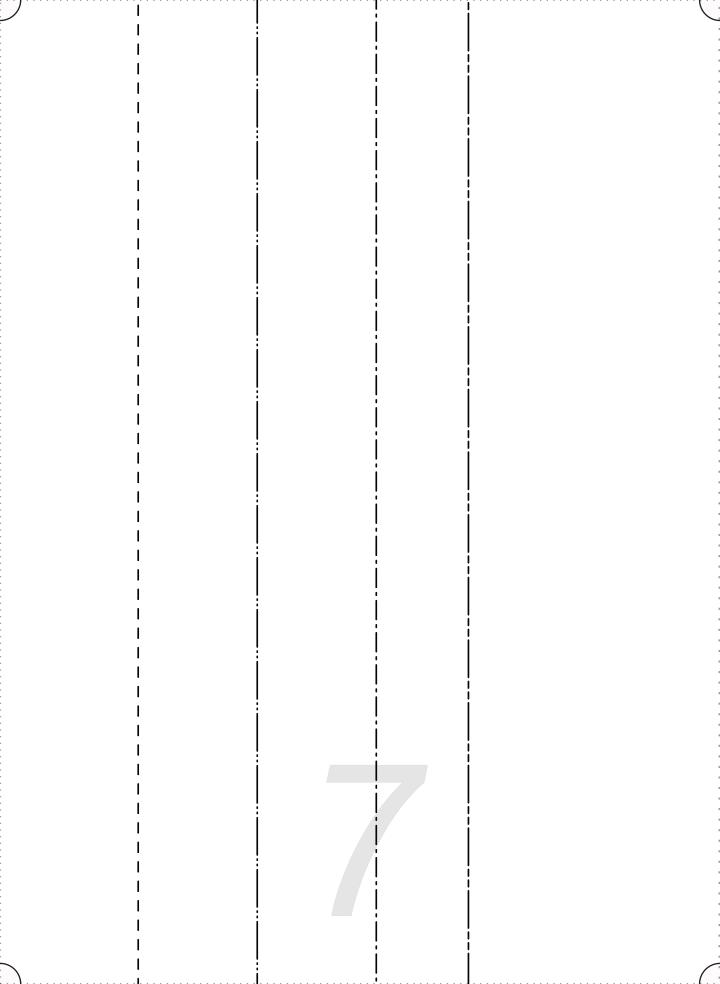
"Giorgi #FabricsStoreGiorgiP

Our linen is nothing short of addicting





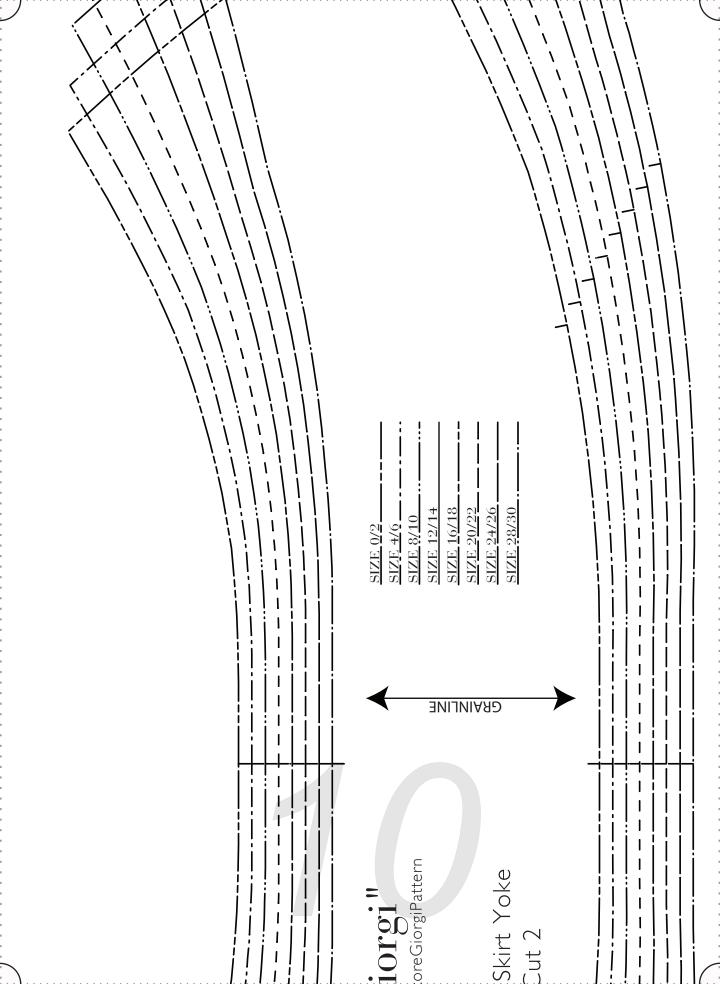








/

CUT ON FOLD OF FABRIC





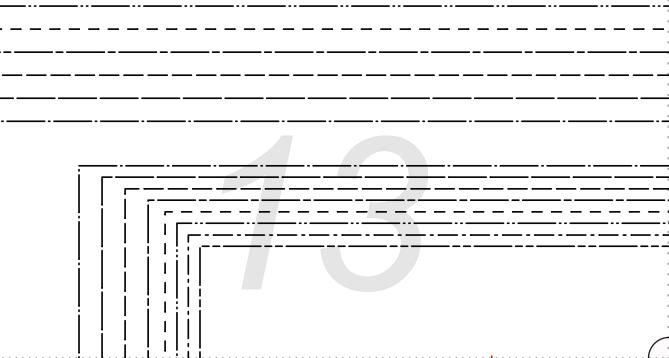




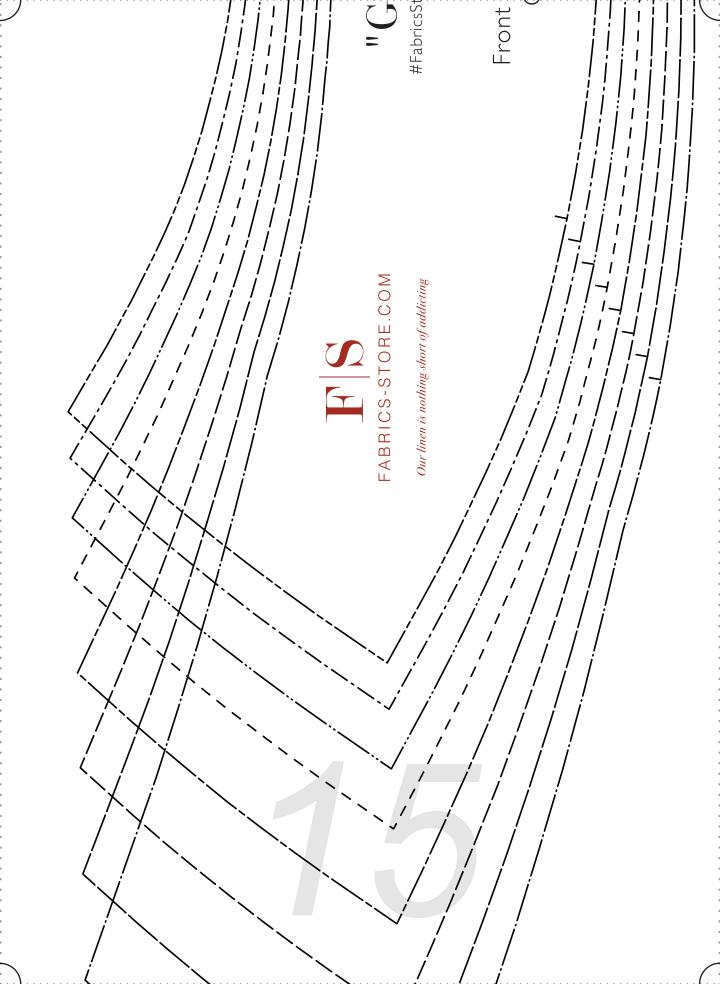
Our linen is nothing short of addicting

"Giorgi" #FabricsStoreGiorgiPattern

Front & Back Skirt Cut 2 on Fold



SI SI SI SI SI	IZE 4/6 IZE 8/10 IZE 12/14 IZE 16/18 IZE 20/22 IZE 24/26 IZE 28/30	
	All Seam Allowances Included Main seams: 3/8" Pocket Hem: 1.5" Bottom Hem: 1.5"	



 $\mathbf{F}|\mathbf{S}$

"Giorgi" #FabricsStoreGiorgiPattern

Belt Loop – Cut 2

FABRICS-STORE.COM

Our linen is nothing short of addicting

"Giorgi"

#FabricsStoreGiorgiPattern

Pocket - Cut 2

All Seam Allowances Included

Main seams: 3/8" Pocket Hem: 1.5" Bottom Hem: 1.5" GRAINLINE



Our linen is nothing short of addicting

"Giorgi" #FabricsStoreGiorgiPattern

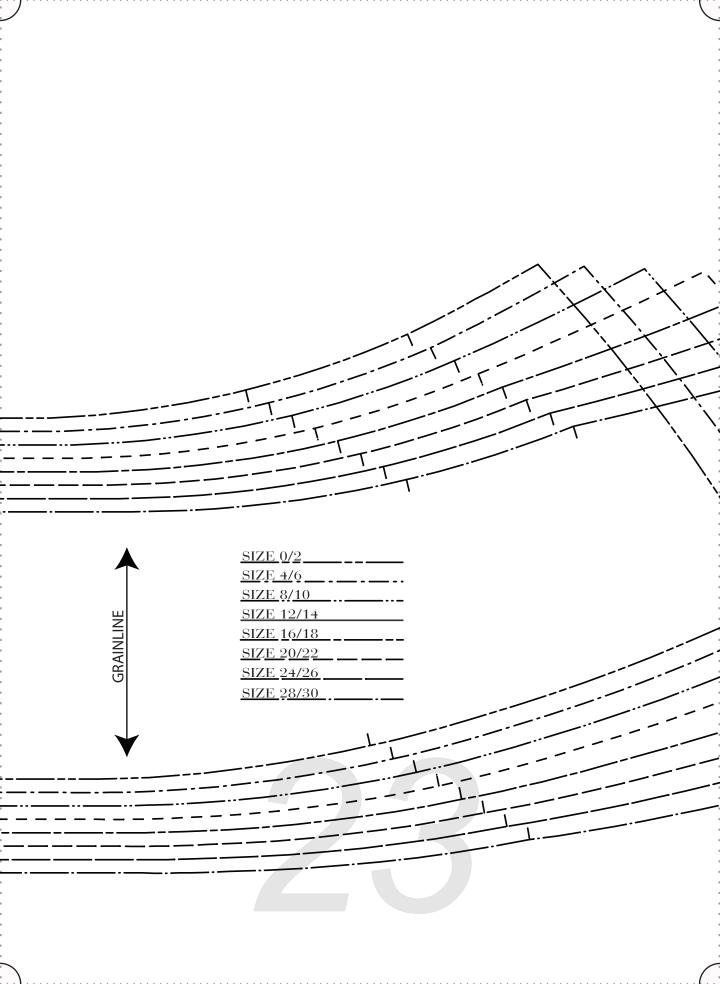
Front Bib Cut 2

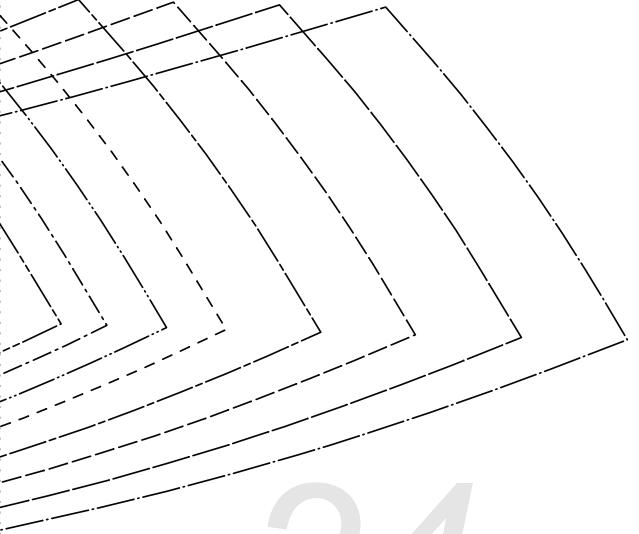
SIZE 0/2
SIZE 4/6
SIZE 8/10
SIZE 12/14
SIZE 16/18
SIZE 20/22
SIZE 24/26
SIZE 28/30

Side Placket Cut I

" $\mathbf{GiorgiPattern}$ #FabricsStoreGiorgiPattern









FABRICS-STORE.COM

Our linen is nothing short of addicting

Thank you

We work hard on making our patterns beautiful enough to meet your standards.

If you feel like sharing praise or helpful criticism, please send us your comments to ask@fabrics-store.com